



Vacuum Equipment for Research & Development



Vacuum products for key applications

Vacuum products and accessories designed for laboratory applications



Page 4

Measurement

Pressure measurement and display options



Page 42

Components and hardware

Vacuum components and hardware for configuring your vacuum system



Page 46

Service and support

Cost-effective support and service from the experts



Page 52

Reference guides

Quick references guides to common conversion factors, outgassing rates and more



Page 54



Vacuum products for key applications

Application	nXDS/XDS dry scroll pumps	EM/RV rotary vane pumps	EXT/nEXT turbomolecular pumps	Turbomolecular pumping stations	STP magnetically levitated turbomolecular pumps	EPX high vacuum primary pumps	lon getter pumps	Titanium sublimation pumps	Non-evaporable getter pumps	Measurement and control	Components and hardware
Page number	6	14	22	26	30	34	36	38	39	42	46
Backing diffusion pumps	•	•								•	•
Backing turbomolecular pumps	•	•		•		•				•	•
Centrifugal concentration	•	•								•	•
Coating technology	•	•	•	•	•	•				•	•
Distillation and extraction apparatus	•	•								•	•
Electron microscopes	•	•	•	•	•		•		•	•	•
Freeze dryers	•	•								•	•
Fume hoods and glove boxes	•	•								•	•
Gas recovery and recirculation	•	•	•	•	•					•	•
Gel dryers	•	•								•	•
High energy physics	•	•	•	•	•	•	•	•	•	•	•
Initial pump down and regeneration of cryopumps	•	•	•	•	•	•				•	•
Lasers	•	•	•	•	•	•	•			•	•
Leak detectors	•	•	•	•						•	•
Load locks	•	•		•		•				•	•
Mass spectrometers	•	•	•	•	•		•			•	•
Mass spectrometry inlet systems	•	•								•	•
Molecular beam epitaxy	•	•	•	•	•	•	•		•	•	•
Particle size analysers	•	•	•							•	•
Refrigeration and air conditioning	•	•								•	•
Rotary evaporation	•	•								•	•
Sample preparation	•	•								•	•
Surface science	•	•	•	•	•	•	•	•	•	•	•
UHV and XHV systems	•	•	•	•	•	•	•	•	•	•	•
Ultra high-speed centrifuges	•	•								•	•
Vacuum filtration	•	•								•	•
Vacuum ovens	•	•								•	•

nXDS dry scroll pumps

With exceptional pumping capability, ultimate vacuum performance and state-of-the-art design features, the nXDS dry scroll pump is the best performing pump in its class.

nXDS improves on other scroll pumps by offering increased pumping speeds, combined with lower ultimate pressures, low power consumption and reduced noise. The gas ballast allows for pumping of condensable vapours, including water, solvents, dilute acids and bases. nXDS pumps feature the very latest in tip seal technology, giving a significantly longer life between tip seal changes.

Temperature controlled fan

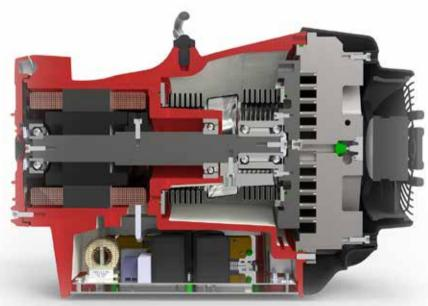
allows reduced fan speed under low load conditions for reduced acoustic noise from only 52 dB(A).

Bearing shield

ensures separation between process gases and bearing lubrication to ensure clean vacuum and no possibility of contamination to lubrication from process gases, which prolongs bearing life.

Inverter drive

means consistent performance globally, ease of control, lower power consumption and automatic voltage adjustment delivering the ultimate in user experience.



Improved tip seal technology

delivers a step change in life, with a typical tip seal life of more than 2 years on most applications.

Enhancements in scroll design

deliver higher speeds and a decade lower ultimate pressures than first generation scroll pumps with ultimate from only 7 x 10^{-3} mbar

High flow gas ballast feature

allows pumping of vapours including water vapour at up to 220 g/hr.

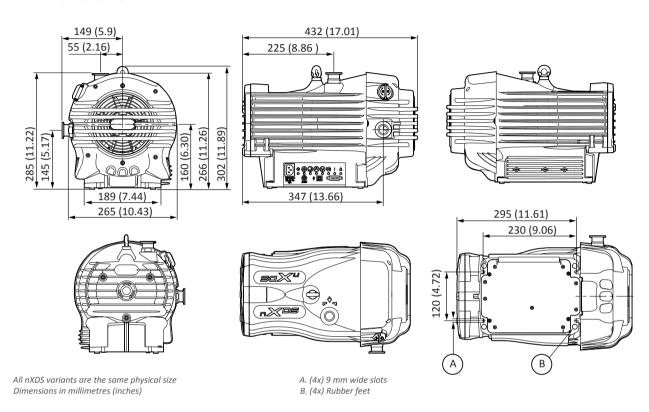
Technical data

	Units	nXDS6i	nXDS10i	nXDS15i	nXDS20i	
Vacuum data						
Peak pumping speed	m³h⁻¹ (cfm)	6.2 (3.6) 11.4 (6.7)		15.1 (8.9)	22.0 (13.0)	
Ultimate vacuum*	mbar (Torr)	0.02 (0.015)	0.007 (0.005)	0.03 (0.022	
Ultimate vacuum with gas ballast	mbar (Torr)	0.05 (0.038)	0.04 (0.03)	0.06 (0.045	
Water vapour tolerance	mbar (Torr)		35 (26)		20 (15)	
Water vapour handling capacity	gh ⁻¹	110	14	15	220	
Maximum continuous inlet pressure	mbar a (Torr a)		200 (150)		50 (38)	
Maximum gas ballast/purge pressure	bar gauge (psig)		0.5	(7)		
Motor data						
Supply voltage	V		100-127/200-	-240 (+/-10%)		
Supply frequency	Hz		50/	60		
Nominal rotational speed	rpm		180	00		
Minimum standby rotational speed	rpm		120	00		
Speed control resolution	%		1			
Power at ultimate	W	260	280	300	260	
Motor power	W		66	60		
Power connector			IEC EN60	320 C13		
Recommended fuse, 230 V (115 V)	А		10 (13)		
Physical data						
Weight	kg (lb)	26.2 (58)	25.8 (57)	25.2 (56)	25.6 (56)	
Inlet connection		NW25				
Exhaust connection		NW25				
Noise level at ultimate	dB(A)	52				
Noise level with acoustic enclosure	dB(A)	47				
Vibration at inlet flange	mms ⁻¹ (rms)	< 4.5				
Leak tightness (static)	mbar ls ⁻¹	< 1 x 10 ⁻⁶				
Operating temperature range	°C (°F)		10 to 40 (5	50 to 104)		

^{*} Measured as total pressure.

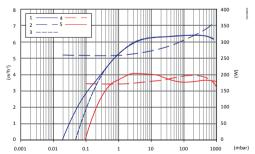


Dimensions

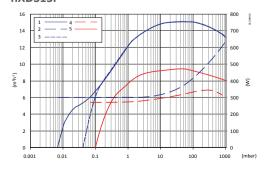


Performance

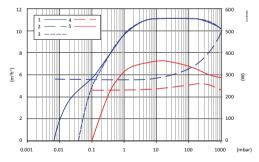
nXDS6i



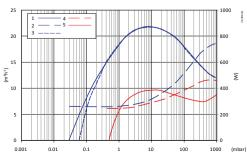
nXDS15i



nXDS10i



nXDS20i



- 1. Normal pumping speed
- 2. Normal full power
- 3. Normal GB speed
- 4. Min standby power
- 5. Min standby speed

Ordering information

Pumps:

Product description	Order no.	
	nXDS6i	A73501983
Standard product	nXDS10i	A73601983
	nXDS15i	A73701983
	nXDS20i	A73801983
	nXDS6iC	A73502983
Correction resistant variants (C)	nXDS10iC	A73602983
Corrosion resistant variants (C)	nXDS15iC	A73702983
	nXDS20iC	A73802983
	nXDS6iR	A73503983
Variants without gas hallast (D)	nXDS10iR	A73603983
Variants without gas ballast (R)	nXDS15iR	A73703983
	nXDS20iR	A73803983

Extended warranty:

Product	2 year extended warranty	3 year extended warranty
nXDS6i	EW2AA5001	EW3AA5001
nXDS10i	EW2AA5002	EW3AA5002
nXDS15i	EW2AA5003	EW3AA5003
nXDS20i	EW2AA5004	EW3AA5004

Accessories and spares:

Product descr	iption	Order no.
	TIC (Turbo) 200 W	D39712000
	TIC (Turbo and Instruments) 200 W	D39722000
	Inlet/exhaust filter NW25	A50797805
	Gas ballast adaptor blank	A73501806
Accessories	Gas ballast adaptor	A73501809
	Silencer NW25	A50597000
	Vibration isolators (pack of 4)	A24801411
	Acoustic enclosure 110-120 V	NRY5C0000
	Acoustic enclosure 200-240 V	NRD797000
	Bearing replacement kit*	A73501802
	Exhaust and ballast valve kit (standard and R version)	A73501803
	Exhaust and ballast valve kit (C version only)	A73501804
	Chemical adaptor kit for nXDS6i, 10i or 15i	A73501807
	Chemical adaptor kit for nXDS20i	A73501808
Spares	Inlet/exhaust filter spares - 5 micron element	A50597802
	Inlet/exhaust filter spares - 1 micron element	A50597803
	Silencer spares kit	A50597800
	Tip seal kit	A73501801
	Cooling fan	A73501707
	Gas ballast control knob	A73501059
	UK, three pin plug	A50505000
Canalasta	North European plug	A50506000
Cord sets	North American plug	A50507000
	No plug	A50508000

^{*} Tooling and training required.



nXDS with common accessories

XDS scroll pumps

XDS scroll pumps have become industry standard when dry pumping is essential, proving to be a robust and clean vacuum pump solution in a range of applications and processes.

The XDS35i pump has an innovative bearing shield that isolates the vacuum environment from all forms of lubricant, making it not only lubricant-free but hermetically sealed. XDS35iNGB variant has had the gas ballast feature removed for applications such as rare gas recirculation and gas recovery.

The XDS46i shares many of the same features of the XDS35i but with a peak speed of 40 m³h⁻¹. The pump has been optimised for maximum pumping speed at inlet pressures between 1 mbar and 10 mbar, making it ideally suited for backing turbomolecular pumps.

Bearing shield

ensures separation between process gases and bearing lubrication to ensure clean vacuum and no possibility of contamination to lubrication from process gases, which prolongs bearing life.

Inverter drive

means consistent performance globally, pump overload protection and remote start/stop capability.

High flow gas ballast feature

allows pumping of vapours including water vapour at up to 240 g/hr.

Unique axial air gap motor

reduces overall pump size and gives low power and noise.

Simple single sided scroll design

allows maintenance to be done in minutes for low cost of ownership and maximum up-time.





Technical data

	Units	XDS35i	XDS46i		
Vacuum data					
Peak pumping speed	m³h ⁻¹ (cfm)	35 (21)	40 (23.5)		
Ultimate vacuum (1)	mbar (Torr)	0.01 (0.008)	0.05 (0.04)		
Ultimate vacuum with gas ballast 1	mbar (Torr)	0.02 (0.015)	0.08 (0.06)		
Ultimate vacuum with gas ballast 2	mbar (Torr)	10	(7.5)		
Water vapour tolerance	mbar (Torr)	35 (23)	40 (30)		
Water vapour handling capacity	gh ⁻¹	2	40		
Maximum continuous inlet pressure	mbar a (Torr a)	40	(30)		
Maximum gas ballast/purge pressure	bar gauge (psig)	2.0	5 (7)		
Motor data					
Supply voltage	V	100-120/200	-240 (+/- 10%)		
Supply frequency	Hz 50/60)/60		
Nominal rotation speed	rpm	1750			
Power at ultimate	W	440	380		
Motor power	W	5	20		
Power connector		IEC EN6	0320 C19		
Recommended fuse, 230 V (115 V)	А	16 ⁽⁷	2) (20)		
Physical data					
Weight	kg (lb)	48	(105)		
Inlet connection		NV	V40		
Exhaust connection		NW25			
Noise level at ultimate	dB(A)	57	55.4		
Noise level with acoustic enclosure	dB(A)	48	46.4		
Vibration at inlet flange	mms ⁻¹ (rms)	< 4.5			
Leak tightness (static)	mbar ls ⁻¹	< 1 x 10 ⁻⁶			
Operating temperature range	°C (°F)	10 to 40	(50 to 104)		

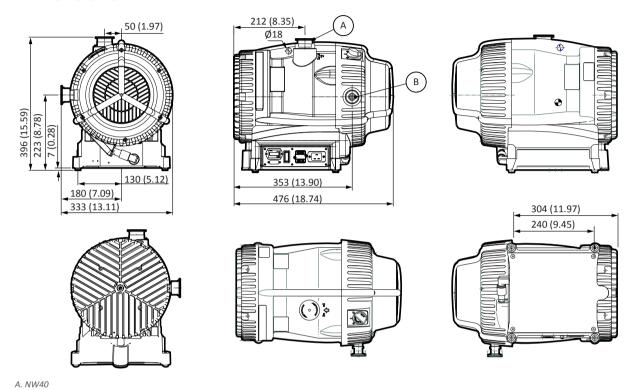
⁽¹⁾ measured as total pressure (2) for UK 240 V use 13 A fuse







Dimensions

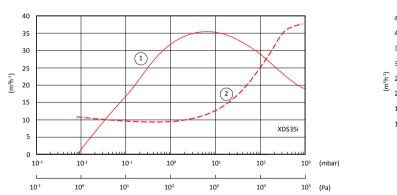


Dantanna

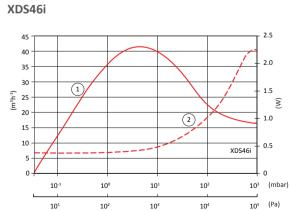
B. NW25

XDS35i

Performance







Ordering information

Pumps:

Product description	Order no.	
Standard product	XDS35i	A73001983
Standard product	XDS46i	A73101983
	XDS35iC	A73006983
Corrosion resistant variants (C)	XDS46iC	A73106983
Variants without gas ballast (NGB)	XDS35i-NGB	A73005983

Extended warranty:

Product	2 year extension	3 year extension
XDS35i	EW2AA5005	EW3AA5005
XDS46i	EW2AA5006	EW3AA5006

Accessories and spares:

Product description		Order no.
	Exhaust silencer XDS35i	A50597001
Accessories	Gas ballast adapter with 0.25 mm hole	A50626801
	Inlet/exhaust filter NW25	A50597805
	Inlet/exhaust filter NW40	A50597806
	XDS acoustic enclosure 110-120 V	NRY5C0000
	XDS acoustic enclosure 200-240 V	NRD797000
	Tip-seal kit XDS35i	A73001801
	Tip-seal kit XDS46i	A73101801
Spares	Silencer spares kit	A50597801
	XDS filter 5 micron element kit	A50597802
	XDS filter 1 micron element kit	A50597803
	UK, three pin plug	A50505003
Cordooto	North European plug	A50506003
Cord sets	North America/Japan plug	A50507003
	No plug	A50508003



EM oil sealed rotary vane pumps

EM single and two stage oil sealed rotary vane pumps are renowned for achieving high ultimate vacuum and rapid pumping speeds, with quiet operation and compact size. These pumps have been proven to provide long term reliable performance over many years in a range of scientific and laboratory applications, and are the ideal partner for your tubomolecular pump.

Large water vapour handling capacity gas ballast valve.

No customer wiring integral IEC connector.

No oil leaks

integrated oil-seals, pressue die cast oil box.



Visual inspection of oil level and condition

O ring sealed sight glass.

Wide voltage motors

all major countries covered with less variants.

Low surface temperature

forced air cooling.

EM oil sealed rotary vane pumps

Technical data

	Units	E2M0.7	E2M1.5	E1M18	E2M18	E2M28	
Vacuum Data				ı			
Peak pumping speed, 50 Hz (60 Hz)	m³h-1 (cfm)	0.75 (0.5)	1.6 (1.2)	17 (12.1)	17 (12.1)	27.5 (19.5)	
Ultimate vacuum ⁽¹⁾	mbar (Torr)		3 x 10 ⁻³ (2.3 x 10 ⁻³)		1 x 10 ⁻³ (7.5 x 10 ⁻⁴)	
Ultimate pressure with gas ballast	mbar (Torr)	2 x 10 ⁻¹ (1.5 x 10 ⁻¹)	2.5 x 10 ⁻² (1.9 x 10 ⁻²)	6.5 x 10 ⁻¹ (4.8 x 10 ⁻¹)	1.5 x 10 ⁻²	(1.1 x 10 ⁻²)	
Ultimate pressure with PFPE oil	mbar (Torr)			3 x 10 ⁻¹ (2.3 x 10 ⁻¹)	1 x 10 ⁻² (7.5 x 10 ⁻³)	1 x 10 ⁻² (7.5 x 10 ⁻³	
Water vapour tolerance	mbar (Torr)	15 (11)	50 (38)	20 (15)	30 (23)	
Water vapour handling capacity	gh ⁻¹	8	16	650	300	700	
Maximum continuous inlet pressure	mbar a (Torr a)	1013 (760)					
Maximum gas ballast/purge pressure	bar gauge (psig)			0.5 (7)			
Motor Data							
Supply voltage	V	100-120/200-240 (+/- 10%) 115/200-230 (+/-				- 10%)	
Supply frequency	Hz			50/60			
Power at ultimate	W						
Motor power, 50 Hz (60 Hz)	W	90 (90)	160 (160)	550	(750)	750 (900)	
Nominal rotation speed, 50 Hz (60 Hz)	rpm	1400 (1700)	2800 (3400)		1440 (1720)		
Power connector (2)		IEC EN60	320 C13		IEC EN60320 C19		
Recommended fuse, 230 V (115 V)	А	6 (2	10)	15 ⁽³⁾ (25)			
Physical Data							
Weight	kg (lb)	10 (22)	37 (82)	39 (86)	44 (97)	
Oil type (recommended)		Ultragr	ade 15		Ultragrade 19		
Oil capacity (min - max)	litre	0.2 -	0.28	0.9 - 1.4	0.75 - 1.05	1.2 - 1.5	
Inlet connection		NW10			NW25		
Exhaust connection (4)		Nozzle 11 mm external Ø Nozzle 15 mm external Ø removable from 3/4 in BSP tapped hole removable from 3/4 in BSP tapped hole			-		
Noise level at ultimate (50 Hz)	dB(A)	43 54		57			
Noise with acoustic enclosure	dB(A)	36 47 50					
Vibration at inlet flange	mms ⁻¹ (rms)		No data	< 4.5			
Operating temperature range	°C (°F)	12 to 40 (5	54 to 104)		13 to 40 (55 to 104)		



Page 15

⁽¹⁾ measured as total pressure (2) pumps listed with IEC connector only

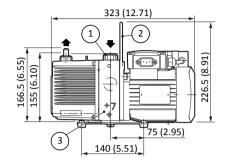
⁽³⁾ for UK 240 V use 13 A fuse

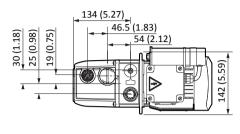
⁽⁴⁾ PFPE variants are supplied with NW25 outlet connection

Dimensions

E2M0.7/E2M1.5

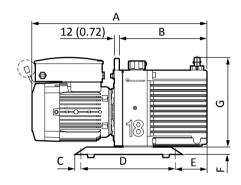
- 1. 220-240 V motor
- 2. Handle (can be removed)
- 3. Alternative inlet port position

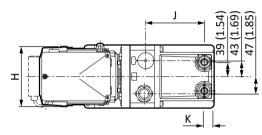




E1M18/E2M18 and E2M28

Single phase pump shown, 3 phase pump is similar.

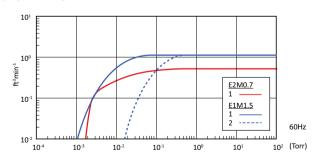


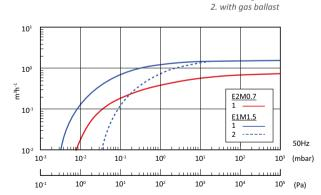


	А	В	С	D	E	F	G	Н	J	K
E1M18	504 (19.84)	247 (9.72)	10 (0.39)	260 (10.24)	83 (3.27)	20 (0.79)	251 (9.88)	170 (6.69)	159 (6.26)	27.4 (1.08)
E2M18	550 (21.65)	295 (11.61)	10 (0.39)	260 (10.24)	131 (5.16)	20 (0.79)	251 (9.88)	170 (6.69)	207 (8.15)	27.4 (1.08)
E2M28	584 (22.99)	331 (13.03)	13 (0.51)	347 (13.66)	111 (4.37)	20 (0.79)	251 (9.88)	170 (6.69)	240.5 (9.47)	25.5 (1.00)

Performance

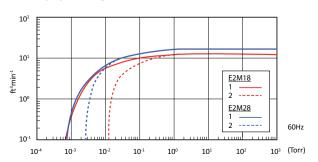
E2M0.7 and E2M1.5

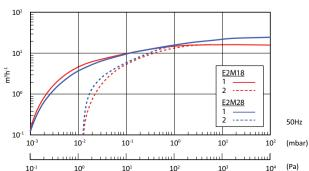




1. without gas ballast

E1M18/E2M17 and E2M28





EM oil sealed rotary vane pumps

Ordering information

Pumps:

Due dont de coniution	Orde	er no.	
Product description	Ultragrade	PFPE	
E2M0.7 200-230V, 1-ph, 50/60Hz, IEC 60320 connectors	A37141919	-	
E2M0.7 100-120V, 1-ph, 50/60Hz, IEC 60320 connectors	A37141902	-	
E2M1.5 200-230V, 1-ph, 50/60Hz, IEC 60320 connectors	A37132919	-	
E2M1.5 100-120V, 1-ph, 50/60Hz, IEC 60320 connectors	A37132902	-	
E1M18 200-230/380-415V, 3-ph, 50Hz or 200-230/460V, 3-ph, 60Hz	A34310940	-	
E1M18 115/200-230V, 1-ph, 50/60Hz with IEC60320 connector, factory set to 230V	A34317984	A34325984	
E2M18 200-230/380-415V, 3-ph, 50Hz or 200-230/460V, 3-ph, 60Hz	A36310940	A36321940	
E2M18 115/200-230V, 1-ph, 50/60Hz with IEC60320 connector	A36317984	A36325984	
E2M28 HC IE3 EU/US 50/60Hz, 380-400V 3-ph, 50Hz or 230/460V 3-ph, 60Hz	A37333940	A37343940	
E2M28 HC IE3 Asia 50/60Hz, 200V 3-ph, 50/60Hz or 380V 3-ph, 60Hz	A37333934	A37343934	
E2M28 115/200-230 V, 1-ph, 50/60 Hz with IEC60320 connector	A37317984	A37325984	

Accessories and spares:

Product	Product descript	ion	Order no.
	Accessories	Oil mist filter - EMF3	A46220000
	Accessories	NW10 x 3/8" BSP adapter	A23908064
	Spares	Clean and overhaul kit - E2M0.7/1.5	A37101131
	Spares	Spares kit blade - E2M0.7/1.5	A37101132
E2M0.7/1.5	Oil	Ultragrade 15, 1 litre bottle	H11026015
221010.7/1.3	OII	Ultragrade 15, 4 litre bottle	H11026013
		UK, three pin plug	A50505000
	Cord sets	North European plug	A50506000
	Cord sets	North America/Japan plug	A50507000
		No plug	A50508000
		Oil mist filter - EMF20 (suitable for EM18 and E2M28 on low throughput applications)	A46229000
	Accessories	Oil mist filter - MF30	A46233000
		NW25 to 28mm bore tube adaptor	C10520201
		¾" BSP to NW25 outlet adaptor	C10501414
		Acoustic Enclosure 110-120 V	NRD317000
		Acoustic Enclosure 200-240 V	NRD318000
	Spares	Clean and overhaul kit - E1M18/E2M18	A36301131
		Spares kit blade - E1M18	A34301041
1M18/		Spares kit blade - E2M18	A36301020
2M18/		Clean and overhaul kit - E2M28	A37301131
2M28		Blade kit - E2M28/30	A37301135
		Ultragrade 19, 1 litre bottle	H11025015
	Oil	Ultragrade 19, 4 litre bottle	H11025013
	OII	Fomblin® YVAC 06/6 fluid 1 kg (532 ml)	H11301019
		Fomblin® YVAC 06/6 fluid 5 kg (2660 ml)	H11301020
		UK, three pin plug	A50505003
	Cord sets	North European plug	A50506003
	Cord sets	North America/Japan plug	A50507003
		No plug	A50508003

Extended warranty:

Product	2 year extension	3 year extension
E2M0.7	EW2AA5013	EW3AA5013
E2M1.5	EW2AA5014	EW3AA5014
E1M18	EW2AA5023	EW3AA5023
E1M18F	EW2AA5024	EW3AA5024

Product	2 year extension	3 year extension
E2M18	EW2AA5025	EW3AA5025
E2M18FX	EW2AA5026	EW3AA5026
E2M28	EW2AA5027	EW3AA5027
E2M28F/FX	EW2AA5028	EW3AA5028

RV rotary vane pumps

RV oil sealed pumps have been the industry standard rotary vane pump for laboratory applications for many years thanks to design features that make them low cost to operate and maintain versus other rotary pumps.

With their unique mode selector, one pump can be used for both high throughput and high vacuum applications; self-centring mechanism, no dowels to set and can replace any component; high vapour pumping capability and broad range of accessories makes RV pumps the best long term proposition for laboratory applications.

Unique mode selector switch

enables high vacuum and high throughput operation from a single pump.

High gas ballast flow rate

for up to 220 g/hr water vapour pumping capacity

Fast acting inlet valve

with controlled opening for system protection

High quality oils

with additives to prolong life whilst not impacting vapour pressure

Low noise

at just 48 dB(A)

O ring sealed sight glass

allows visual inspection of oil level condition

Forced air cooling

ensures low pump surface temperature





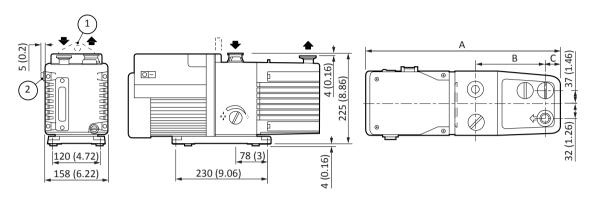
Technical data

	Units	RV3	RV5	RV8	RV12
Vacuum data					
Peak pumping speed, 50 Hz (60 Hz)	m³h ⁻¹ (cfm)	3.3 (2.3)	5.1 (3.6)	8.5 (5.9)	12 (8.4)
Ultimate vacuum (1)	mbar (Torr)	2.0 x	10 ⁻³ (1.5 x 10 ⁻³); 2.0 x	10 ⁻² (1.5 x 10 ⁻²) with PF	PE oil
Ultimate vacuum with gas ballast 1	mbar (Torr)		3.0 x 10 ⁻²	(2.3 x 10 ⁻²)	
Ultimate vacuum with gas ballast 2	mbar (Torr)	1.2 x (9.1 x		6.0 x 10 ⁻² (4.6 x 10 ⁻²)	1.2 x 10 ⁻¹ (9.1 x 10 ⁻²)
Ultimate vacuum in high throughput mode	mbar (Torr)		3.0 x 10 ⁻²	(2.3 x 10 ⁻²)	
Water vapour tolerance	mbar (Torr)	80 (60)	50 (38)	60 (45)	32 (24)
Water vapour handling capacity	gh ⁻¹		220		290
Maximum continous inlet pressure (2)	mbar a (Torr a)		1013	3 (760)	
Maximum gas ballast/purge pressure	bar gauge (psig)		0.5	5 (7)	
Motor data					
Motor rating 1 phase (nominal), 50 Hz (60 Hz)	W		450	(550)	
Motor rating 3 phase, 50 Hz (60 Hz)	W	250 ((300)	450	(550)
Nominal rotational speed, 50 Hz (60 Hz)	rpm		1470	(1760)	
Physical data					
Weight	kg (lb)	25 ((55)	28 (61.6)	29 (63.8)
Oil type (recommended)			Ultrag	rade 19	
Oil capacity (min - max)	litres	0.42	- 0.7	0.45 - 0.75	0.65 - 1.0
Inlet connection			NV	W25	
Exhaust connection		NW25			
Noise level at ultimate (50 Hz)	dB(A)	48			
Noise level with Acoustic Enclosure (50 Hz)	dB(A)	41			
Vibration at inlet flange	mm ⁻¹ (rms)	< 4.5			
Operating temperature range	°C		12 1	to 40	

⁽¹⁾ measured as total pressure
(2) pump should be operated in high throughput mode for continuous operation above 100 mbar



Dimensions

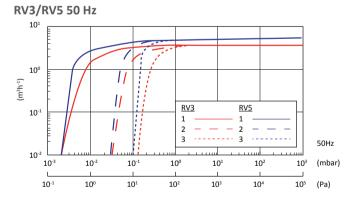


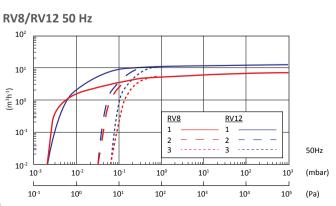
- 1. Lifting bracket (RV8 and RV12 pumps only; a lifting handle is fitted to the RV3 and RV5 pumps).
- 2. On-off switch (single-phase pumps only).

	Α	В	С	D	E	F
RV3	430 (16.93)	158 (6.22)	225 (8.86)	156 (6.41)	111 (4.37)	29 (1.14)
RV5	430 (16.93)	158 (6.22)	225 (8.86)	156 (6.41)	111 (4.37)	29 (1.14)
RV8	470 (18.50)	158 (6.22)	225 (8.86)	196 (7.72)	111 (4.37)	35 (1.38)
RV12	490 (19.29)	158 (6.22)	225 (8.86)	216 (8.50)	111 (4.37)	35 (1.38)

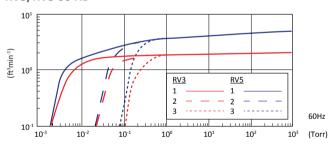
Single phase pump diagram shown, 3 phase pumps look different but share the same dimensions. Dimensions shown in mm(inch).

Performance

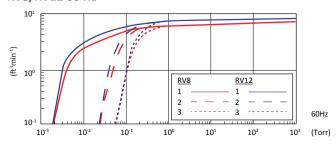




RV3/RV5 60 Hz



RV8/RV12 60 Hz



- 1. High vacuum mode, gas ballast = 0
- 2. High throughput mode, gas ballast = 0, High vacuum mode, gas ballast = I
- 3. High throughput and vacuum mode, gas ballast = II

Ordering information

Pumps:

Produc	ct description	Order no.	Order no.
		Ultragrade Oil	PFPE prepared*
	115/230V, 50/60Hz set to 230V	A65201903	A65209903
	100/200V, 50/60Hz	A65201904	A65209904
RV3	200-220/380-415V, 50Hz 200-230/460V, 60Hz, 3 phase	A65201905	A65209905
	115/230V, 50/60Hz set to 115V	A65201906	A65209906
	115/230V, 50/60Hz set to 230V	A65301903	A65309903
	100/200V, 50/60Hz	A65301904	A65309904
RV5	200-220/380-415V, 50Hz 200-230/460V, 60Hz, 3 phase	A65301905	A65309905
	115/230V, 50/60Hz set to 115V	A65301906	A65309906
	115/230V, 50/60Hz set to 230V	A65401903	A65409903
	100/200V, 50/60Hz	A65401904	A65409904
RV8	200-220/380-415V, 50Hz 200-230/460V, 60Hz, 3 phase	A65401905	A65409905
	115/230V, 50/60Hz set to 115V	A65401906	A65409906
	115/230V, 50/60Hz set to 230V	A65501903	A65509903
	100/200V, 50/60Hz	A65501904	A65509904
RV12	200-220/380-415V, 50Hz 200-230/460V, 60Hz, 3 phase	A65501905	A65509905
	115/230V, 50/60Hz set to 115V	A65501906	A65509906

*PFPE fluid not included

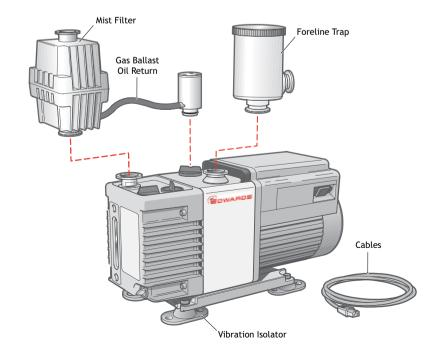
Accessories and spares:

	Product description	Order no.
	Foreline trap - FL20K	A13305000
	Oil mist filter - EMF10	A46226000
	Oil mist filter - EMF20	A46229000
A	Clean application oil return kit	A50420000
Accessories	Adjustable gas ballast oil return kit	A50523000
	Vibration isolators	A24801404
	Acoustic enclosure 110-120V	NRD317000
	Acoustic enclosure 200-240V	NRD318000
Spares	Clean and overhaul kit	A65201131
	Ultragrade 19, 1 litre bottle	H11025015
Oil	Ultragrade 19, 4 litre bottle	H11025013
Oli	Fomblin YVAC 06/6 1 kg (532 ml)	H11301019
	Fomblin YVAC 06/6 5 kg	H11301020
	UK, three pin plug	A50505000
Cord sets	North European plug	A50506000
cora sets	North American plug	A50507000
	No plug	A50508000

Pumps fitted with ATEX approved motors are available, contact Edwards for details Pumps are supplied with initial charge of Ultragrade oil.

Extended warranty:

Product	2 year extension	3 year extension
RV3	EW2AA5015	EW3AA5015
RV3F	EW2AA5016	EW3AA5016
RV5	EW2AA5017	EW3AA5017
RV5F	EW2AA5018	EW3AA5018
RV8	EW2AA5019	EW3AA5019
RV8F	EW2AA5020	EW3AA5020
RV12	EW2AA5021	EW3AA5021
RV12F	EW2AA5022	EW3AA5022



EXT and nEXT turbomolecular pumps

EXT and nEXT turbomolecular pumps are hybrid bearing pumps with a compound drag stage and integrated controllers for pumping speeds from 42 to 400 ls⁻¹. They all feature a permanent magnetic upper bearing, which eliminates hydrocarbons at the top of the rotor and an oil lubricated lower bearing for reliable high speed operation.

The on-board controller interfaces directly with our TIC and TAG controllers to provide low cost system integration. The nEXT models also allow user serviceability by way of a user changeable bearing cartridge for low cost of ownership.

Upper magnetic bearing

ensures clean vacuum, low power and low vibration.

Inlet screen

supplied as standard (not shown).

Optimised rotor designs

deliver high speeds and high compression.

Additional regenerative stage

included on T variant pumps, for improved compression and higher backing pressure capability.

Manual vent valve

offers a safe place to vent system with no risk of damage to pump and can be replaced with a solenoid valve for fully automated venting.

Integrated controller

offers direct I/O or serial control or can be connected to one of our TAG or TIC controllers for easy systemisation.

Fully user-serviceable lower gearing assembly *included on nEXT pumps, that can be serviced in the field in only 5 minutes.*



EXT and nEXT turbomolecular pumps

Technical data

		Units	EXT75DX	nEXT240	nEXT300	nEXT400
Vacuum data						
	N ₂		42/61 (NW40/ISO63)	240	300	400
Peak pumping speed	Ar		39/57 (NW40/ISO63)	230	280	380
Peak pumping speed	Не	15	49/57 (NW40/ISO63)	230	340	390
	H ₂		48/53 (NW40/ISO63)	165	280	325
	N ₂		> 1011		> 10 ¹¹ (D&T)	
Compression ratio	Ar		> 108		> 10 ¹¹ (D&T)	
Compression ratio	He		106	$3 \times 10^5 / 10^6 (D/T)$	10 ⁶ /3 x 10 ⁶ (D/T)	108/>108 (D/T)
	H ₂		5 x 10 ⁻⁴	10 ⁴ /10 ⁵ (D/T)	5 x 10 ⁴ /10 ⁵ (D/T)	5 x 10 ⁵ /10 ⁶ (D/T)
Ultimate vacuum (CF)		mbar		<5 x	10-10	
Maximum backing pressure	N ₂	mbar	8		9.5/20 (D/T)	
Motor data						
Maximum power consumption		W	80 (range 50 - 120) 160 (range 50 - 200)			
Operating voltage		V d.c.	24	24 - 48		
Nominal rotational sped		rpm	90,000	60,000		
Physical data						
Weight (ISO/CF)		kg		6/9		7/10
Inlet connection			NW40, ISO63 or CF63	ISO100 or CF100 ISO166		ISO160 or CF160
Backing connection			NW16	NW25		
Magnetic field tolerance		mT		5		
Run-up time		secs	110	115	145	175
Orientation of installation			Flange upright through to horizontal +/- 2°			
Cooling method			Ambient/Air/Water			
Maximum system flange temperature during bakeout (CF only)			Water cooled/forced air cooled 120/115°C			
Bearing technology			Permanent magnetic upper; oil lubricated ceramic lower			wer
User-serviceable bearings			No Yes			
Controller type			Integrated			
Interfaces			RS232, I/O		RS232, 485, I/O	
Optional interfaces				External	Profibus	



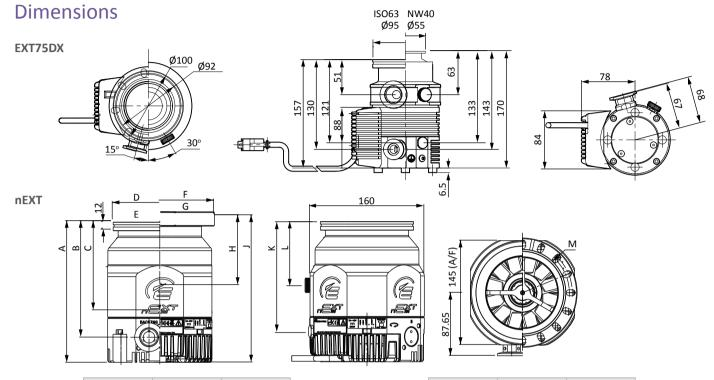






EXT75DX nEXT240 nEXT300 nEXT400

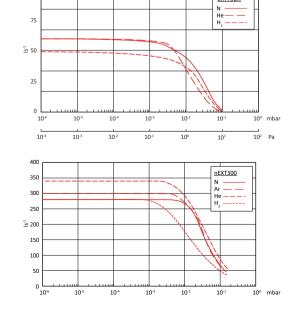
Page 23

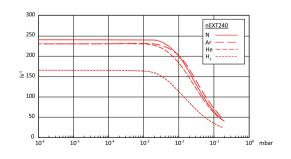


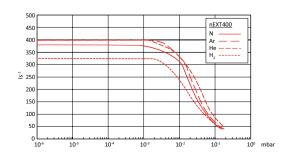
	nEXT240	nEXT300	nEXT400
Α	189	195	195
В	155	160	160
C (C of G)	116	117	102
D	130	130	180
Е	ISO100	ISO100	ISO160
F	152	152	202

	nEXT240	nEXT300	nEXT400
G	CF100	CF100	CF160
H (C of G)	90	100	81
J	197	210	200
K	147	153	153
L	83	87	89
M	(16)Ø8.4	(16)Ø8.4	(20)Ø8.4

Performance







EXT and nEXT turbomolecular pumps

Ordering information

Pumps:

Product description	Order no.
EXT75DX ISO63	B72241000
EXT75DX CF63	B72242000
EXT75DX NW40	B72243000
nEXT240D ISO100 160W	B81200100
nEXT240D CF100 160W	B81200200
nEXT240T ISO100 160W	B81300100
nEXT240T CF100 160W	B81300200
nEXT300D ISO100 160W	B82200100
nEXT300D CF100 160W	B82200200
nEXT300T ISO100 160W	B82300100
nEXT300T CF100 160W	B82300200
nEXT400D ISO160 160W	B83200300
nEXT400D CF160 160W	B83200400
nEXT400T ISO160 160W	B83300300
nEXT400T CF160 160W	B83300400

Extended warranty:

Product description	Order no.
EXT75DX 2 year total warranty extension	EW2AA5011
EXT75DX 3 year total warranty extension	EW3AA5011
nEXT240 2 year total warranty extension	EW2AA5008
nEXT240 3 year total warranty extension	EW3AA5008
nEXT300 2 year total warranty extension	EW2AA5009
nEXT300 3 year total warranty extension	EW3AA5009
nEXT400 2 year total warranty extension	EW2AA5010
nEXT400 3 year total warranty extension	EW3AA5010

Accessories and spares:

December	-	Due do et description	Oudous
Pump		Product description	Order no.
		TAG controller	D39592000
	Controller	TAG power supply	D39592800
EXT75DX		TIC100 turbo and instrument controller	D39721000
	Cooling	ACX75 air cooler	B58053075
	Cooming	WCX250 water cooler	B73600121
		TAG controller	D39592000
	Controller	TAG power supply	D39592800
		TIC200 turbo and instrument controller	D39722000
		nEXT radial air cooler	B58053175
	Cooling	nEXT axial air cooler	B58053185
		nEXT water cooler	B00000815
- FVT		CF100 100-120 V flange heater	NRF115700
nEXT	Bakeout	CF100 200-240 V flange heater	NRF114700
		CF160 100-120 V flange heater	NRF117700
		CF160 200-240 V flange heater	NRF116700
	Service	Oil cartridge tool kit	B80000812
		Bearing tool kit	B80000805
		Oil cartridge	B80000811
		Bearing and oil cartridge	B80000810
		1 m pump to controller cable	D39700835
	Extension cables	3 m pump to controller cable	D39700836
	Cables	5 m pump to controller cable	D39700837
		2 m electrical supply cable UK plug	D40013025
All	Power cables	2 m electrical supply cable EU plug	D40013030
		2 m electrical supply cable US plug	D40013120
		TAV5 solenoid operated vent valve	B58066010
	Miscellaneous	Vent port adaptor	B58066011
		PRX10 purge restrictor	B58065001



T-Station 75 turbomolecular pumping station

Our T-Station 75 is a low cost, compact turbomolecular pumping station that seamlessly combines an EXT75DX turbomolecular pump with either a dry diaphragm or oil sealed backing pump, and a simple controller, providing pumping speeds of 42 to 61 ls⁻¹.

The T-station 75 comes with an integrated Turbo and Active Gauge controller which enables single button start/stop of the system. With the ability to control one of our active gauges, vent valve control and delayed start of the turbomolecular pump to either time or pressure if a gauge is fitted, the T-station 75 ideal for general laboratory needs.

Custom integrated controller features:

- Single dedicated button to start/stop pumps;
- Easy to read accurate display;
- Ability to select vent mode where a TAV5 vent valve is fitted for automated venting with no user intervention.

E2M1.5 or XDD1 high capacity backing pumps giving the choice between an oil sealed pump or a totally dry diaphragm pump.

Base plate includes rubber feet and cut-outs in the sides for manual handling, giving a compact low profile but stable design that cannot be knocked over.



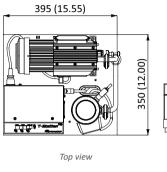
Integrated air cooler acts to cool internal power supply and pump/controller for quiet operation avoiding multiple fans.

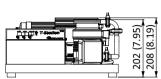
All metal frame means rugged design that can take abuse without cracking or breaking.

Available with either an NW40, ISO63 or CF63 inlet flange to suit your application.

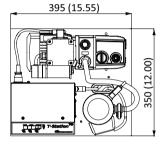
Turbomolecular pumping stations

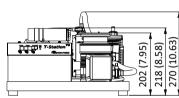
Dimensions





Front view





Technical data

December and add for N	NW40	42 ls ⁻¹
Pumping speed for N ₂	ISO/CF63	61 ls ⁻¹
Compression ratio for N ₂		>1 x 10 ¹¹
Backing pump speed,	E2M1.5 (TS75W)	1.6 m ³ h ⁻¹ (1.2 cfm)
50 Hz (60 Hz)	XDD1 (TS75D)	1.2 m ³ h ⁻¹ (0.9 cfm)
Ultimate vacuum		<5 x 10 ⁸ mbar
Inlet connection		NW40, ISO63 or CF63
E hand a second as	E2M1.5 (TS75W)	11mm OD nozzle or 3/8" BSP
Exhaust connection	XDD1 (TS75D)	Fitted silencer or 1/8" BSP
Weight	E2M1.5 system (TS75W)	21 kg max
5	XDD1 system (TS75D)	17 kg max
Noise level at ultimate		56 dB(A)
Leak tightness (static)		<1 x 10 ⁻⁶ mbar ls ⁻¹
Operating temperature range		12 to 40 °C

Ordering information

Pumping station:

Product description	Order no.
T-Station/75DX-NW40/E2M1.5/230 V	TS75W1001
T-Station/75DX-NW40/E2M1.5/115 V	TS75W1002
T- Station /75DX-ISO63/E2M1.5/230V	TS75W2001
T- Station /75DX-ISO63/E2M1.5/115V	TS75W2002
T- Station /75DX-CF63/E2M1.5/230V	TS75W3001
T- Station /75DX-CF63/E2M1.5/115V	TS75W3002
T- Station /75DX-NW40/XDD1/230V	TS75D1001
T- Station /75DX-NW40/XDD1/115V	TS75D1002
T- Station /75DX-ISO63/XDD1/230V	TS75D2001
T- Station /75DX-ISO63/XDD1/115V	TS75D2002
T- Station /75DX-CF63/XDD1/230V	TS75D3001
T- Station /75DX-CF63/XDD1/115V	TS75D3002

Accessories, spares and extended warranty:

	Product description	Order no.
	EMF3 mist filter for E2M1.5	A46220000
	TAV5 turbomolecular pump vent valve	B58066010
Ai	APG100 XLC NW16 Pirani Gauge	D02603000
Accessories	AIM X NW25 Inverted Magnetron Gauge	D14642000
	WRG-S NW25 Wide Range Gauge	D14701000
	APGX-H NW25 Convection Gauge	D02391000
	2 m electrical supply cable UK plug	A50505000
	2 m electrical supply cable EU plug	A50506000
Cord sets	2 m electrical supply cable North America/Japan plug	A50507000
	2m electrical supply cable no plug	A50508000
	0.5 m Gauge cable	D40001005
	1 m Gauge cable	D40001010
\\/	T-Station 75 2 year total warranty extension	EW2AA5037
Warranty	T-Station 75 3 year total warranty extension	EW3AA5037

Turbomolecular pumping stations

nEXT turbomolecular pumping stations are configurable with turbomolecular pump speeds ranging from 42 to 400 ls⁻¹ and a choice of oil sealed or dry backing pumps ranging from 1 to 20 m³h⁻¹. All our nEXT turbomolecular pumping stations feature an integrated TIC turbo and instrument controllers offering full control of the package via a simple intuitive interface.

The nEXT turbomolecular pumping stations are supplied fully assembled and ready to run straight out of the box and include common accessories such as mist filters and mains cables as appropriate to the chosen pumps. As fully featured high end stations they include RS232 serial communications and Windows® software for monitoring and control.

Optional turbomolecular pump vent valve can be ordered as part of cart assembly.

Choice of turbomolecular pump with speeds ranging from 42 to 400 ls⁻¹ and inlet flanges from DN40 to DN160.

TIC turbo and instrument controller offers full control of pumps and up to 3 Active gauges as well as offering full serial remote communications.

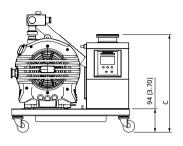


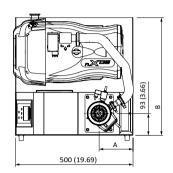
All metal frame with locking castors for a robust but easily mobile system. Bench mounting kit included for safe bench top operation. Backing pump mounted on anti-vibration mounts for low levels of transmitted vibration.

Choice of oil sealed and dry backing pumps with capacities ranging from 1 to $20 \, \text{m}^3 \text{h}^{-1}$.

Turbomolecular pumping stations

Dimensions





	А	В*	С
EXT75DX ISO63	144	380/500	409
EXT75DX NW40	144	380/500	421
EXT75DX CF63	144	380/500	428
nEXT240D ISO100	135.5	380/500	443.2
nEXT240D CF100	135.5	380/500	451.2
nEXT300D ISO100	135.5	380/500	448.7
nEXT300D CF100	135.5	380/500	463.2
nEXT400D ISO160	135.5	380/500	448.7
nEXT400D CF160	135.5	380/500	453.7

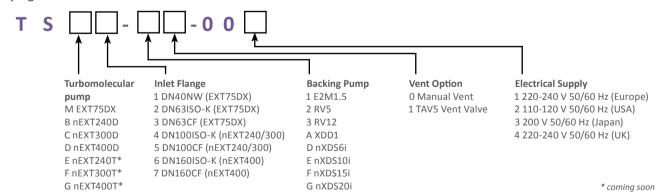
^{* 380} mm refers to small platforms with XDD1 backing pumps 500 mm refers to large platforms with nXDS/RV backing pumps

Technical data

	NW40	42 ls ⁻¹	
Peak pumping speed	ISO/CF63	61 ls ⁻¹	
for N ₂	ISO/CF100	240 or 300 ls ⁻¹	
	ISO/CF160	400 ls ⁻¹	
Compression ratio for N ₂		>1 x 10 ¹¹	
	E2M1.5	1.6 m³h-1 (1.2 cfm)	
	RV	5.1 m³h-1 (3.6 cfm)	
	RV12	12 m³h ⁻¹ (8.4 cfm)	
Backing pump speed,	XDD1	1.2 m ³ h ⁻¹ (0.9 cfm)	
50 Hz (60 Hz)	nXDS6i	6.2 m ³ h ⁻¹ (3.6 cfm)	
	nXDS10i	11.4 m ³ h ⁻¹ (6.7 cfm)	
	nXDS15i	15.1 m ³ h ⁻¹ (8.9 cfm)	
	nXDS20i	22 m³h ⁻¹ (13.0 cfm)	
Ultimate vacuum		<5 x 10 ⁸ mbar	
Inlet connection		NW40, ISO63, CF63, ISO100, CF100, ISO160 or CF160	
	E2M1.5	NW16	
Exhaust connection	XDD1	Fitted silencer or 1/8" BSP	
	RV/nXDS	NW25	
\\/oi&b+	E2M1.5/XDD1	24.9 to 35 kg	
Weight	RV/nXDS	41.2 kg to 55 kg	
Noise level at ultimate		≤ 56 dB(A)	
Leak tightness (static)		<1 x 10 ⁻⁶ mbar ls ⁻¹	
Operating temperature range		12 to 40 °C	

Ordering information

Pumping station:



Accessories:

Product description	Order no.
APG100 XLC NW16 Pirani Gauge	D02603000
AIM X NW25 Inverted Magnetron Gauge	D14642000
WRG-S NW25 Wide Range Gauge	D14701000
APGX-H NW25 Convection Gauge	D02391000
0.5 m Gauge cable	D40001005
1 m Gauge cable	D40001010

STP magnetically levitated turbomolecular pumps

STP magnetically levitated turbomolecular pumps are the first choice for applications demanding high up-time, hydrocarbon-free pumping, minimal maintenance and low vibration. The multi-axis magnetic bearing system is used to suspend the rotor during operation, ensuring there is no risk of contamination while minimising noise and vibration.

The STP maglev tubomolecular pump range has a market leading reputation for quality and reliability and are the preferred choice for many of the most challenging semiconductor applications. For laboratory applications this makes STP maglev turbomolecular pumps extremely reliable and normally maintenance free.

Corrosion resistance

most models of Edwards STP magnetically levitated turbomolecular pumps are also available in a special corrosion resistant version with nickel coated rotors and a nitrogen purge facility, making them ideal for chemical laboratory applications.

Vibration free

magnetic levitation means no friction and thus extremely low vibration, in addition this remains constant and does not change as parts wear.

Oil free

the use of magnetic bearings eliminates all hydrocarbon lubricants.

Automatic balancing system

Edwards 5-axis pumps are able adjust the magnetic field dynamically to take out rotor imbalances.

Maintenance free

zero friction means no wear and thus no routine maintenance is required in normal operation.

Corrosion resistance

most models are available in a special corrosion resistant version with nickel coated rotors and a nitrogen purge facility, making them ideal for chemical laboratory applications.



STP maglev turbomolecular pumps

Technical data

		Units	STP301 DN100	STP451 DN160	STP603 DN160	STP1003 DN200	STPiX455 DN100	STPiX455 DN160	STPiXR1606 DN160	STPiXR1606 DN200/250	
Vacuum data											
N ₂	N ₂	- Is-1	300	480	650	1000	300	450	1000	1600	
Pumping speed	H ₂	IS	300	460	550	800	300	460	800	1200	
C	N ₂										
Compression ratio	H ₂		2 x	104	>1	LO ⁵	1 x	104	1 x	1 x 10 ³	
Ultimate vacuum (CF)		mbar			<1 x	10-10			<1 x	10-9	
Maximum flow rate		sccm				-			47	00	
Maximum inlet pressur	re	mbar	6.7 x	10-4		1 x	10-3			_	
Maximum backing pres	ssure	mbar		0.	13		0.	67	2.	66	
Motor data											
Maximum power consu	umption	W	35	50	8	50	30	00	7.	50	
Nominal rotational spe	ed	rpm	48,0	000	35,	000	55,	000	36,	500	
Physical data											
Weight		kg	11	12 31 16		48					
Vibration		mm	<0.	.01	1 <0.02 <0.01		.01	<0.02			
Inlet connection			ISO100 or CF100	ISO160 or CF160	ISO160 or CF160	ISO200 or CF200			ISO200/250 or CF200/250		
Backing connection			NW	/25	NV	V40	NV	/25	NV	V40	
Run-up time		secs	18	30		30	50		4	80	
Magnetic field tolerand radial	ce axial/	mT					15/3				
Orientation of installat	ion						Any				
Cooling method				Ambient/	ient/Air/Water Ambient/Air Water				ater		
Maximum flange temp during bakeout (CF onl		°C	120								
Bearing technology				gnetically ated	Ily 5 axis magnetically levitated						
Controller type			External Integrated								
Power supply type			External Integrated					rated			
Interfaces						R	S232, I/O				
Optional interfaces				Profibus Profibus, EtherCAT							









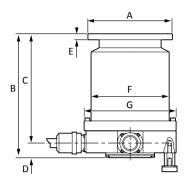


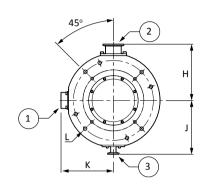


STP1003 STPiX455

STPiXR1606

Dimensions





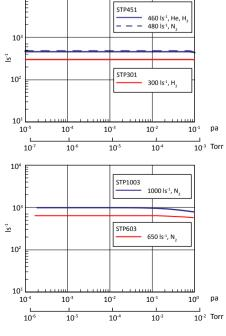
Note: STP603 pump shown

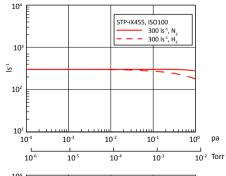
- 1. Electrical connector
- 2. Outlet port
- 3. Purge port

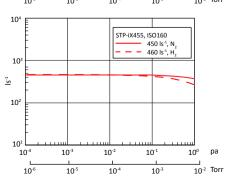
	А	В	С	D	E	F	G	Н	J	K	L
STP301	Ø130 ISO100	230	197	33	12	Ø156	Ø180	108	110	100	8 x M8 x 16
	Ø152 DN100CF				22						
STP451	Ø180 ISO160	200	167	33	12	Ø156	Ø180	108	-	100	8 x M8 x 16
	Ø203 DN160CF				22						
STP603	Ø225 ISO160F	330	291	39	16	Ø208	Ø245	148	142	138	8 x M10 x 24
STP1003	Ø285 ISO200F	310	271	39	16	Ø208	Ø245	148	142	138	8 x M10 x 24
STPiX455	Ø130 ISO100	266	235	31	12	-	Ø180	108	-	165	4 x M12 x 25
	Ø180 ISO160	236	205								
STPiXR1606	Ø225 ISO160F	420	263	157	15	Ø237	Ø300	108	-	166	-
	Ø285 ISO200F	380	223		16						
	Ø335 ISO250F										

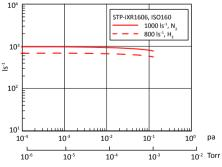
Performance

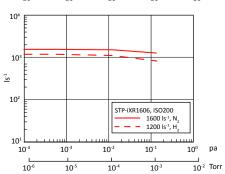
10⁴











STP maglev turbomolecular pumps

Ordering information

Pumps:

Product description	Order no.
STP301	
STP301 ISO100	YT21B0350
STP301 CF100	YT21B0010
STP451	
STP451 ISO160	YT21B0460
STP451 CF160	YT21B0080
STPiX455	
STPiX455 ISO100	PT640Z010
STPiX455 CF100	PT640Z050
STPiX455 ISO160	PT640Z020
STPiX455 CF160	PT640Z060
STP603	
STP603 ISO160	YT39B0030
STP603 CF160	YT390Z005
STP1003	
STP1003 ISO200	YT390Z001
STP1003 CF200	YT39B0010
STPiXR1606	
STPiXR1606 ISO160	YT790Z070
STPiXR1606 CF160	YT790Z090
STPiXR1606 ISO200	YT790Z010
STPiXR1606 CF200	YT790Z030
STPiXR1606 ISO250	YT790Z040
STPiXR1606 CF250	YT790Z060

Accessories and spares:

Product description	Order no.
SCU350 (for STP301/451)	YT21Z0Z01
5m cable (for STP301/451)	B70700000
5m mains (for STP301/451/iX455)	B70700040
IPS240 (for STPiX455)	PT64W0Z00
IDT001 with 3m cable (for STPiX455)	YT79U1Z00
SCU800 (for STP603/1003)	YT49Z2Z00
5m cable (for STP603/1003)	B75130020
5m mains (for STP603/1003)	PT49Y0A00
iDT001 with 3m cable (for STPiXR1606)	YT79U1Z00
5m mains (for STPiXR1606)	YT79Y0A00

Extended warranty:

Product description	3 year extension
STP301 - 1 year warranty extension (3yr total)	EW3AA0127
STP451 - 1 year warranty extension (3yr total)	EW3AA0129
STP603 - 1 year warranty extension (3yr total)	EW3AA0135
STP1003 - 1 year warranty extension (3yr total)	EW3AA0137
STPiX455 - 1 year warranty extension (3yr total)	EW3AA0233
STPiXR1606 - 1 year warranty extension (3yr total)	EW3AA0234

EPX high vacuum primary pump

The EPX series uses a unique, patented, single-shaft regenerative / and Holweck® stage mechanism that makes them capable of pumping from atmosphere to ultimate pressures of $<1 \times 10^{-4}$ mbar or $<1 \times 10^{-6}$ mbar depending on model. They are ideal for applications where a better base pressure is required than can be delivered by a typical primary pump and where otherwise a turbomolecular pump and primary pump would be required. They are also suitable for applications that cycle frequently from atmosphere to low pressures as they can operate continuously at all inlet pressures.

Holweck and regenerative stages

for wide range performance with low heat and vibration.

Additional helical rotor stage (EPX500 only)

for increased speed and 1×10^{-6} mbar capability.

Compact footprint

EPX is smaller than the equivalent turbomolecular pump and primary pump combination.

Ultra clean mechanism


EPX pumps have no oil or grease under vacuum and present no other source of potential contamination.

Water cooled

for a low environmental head load.

Nitrogen purge facility (N variants)

which makes them suitable for pumping vapours and low levels of corrosive vapours and particulates.

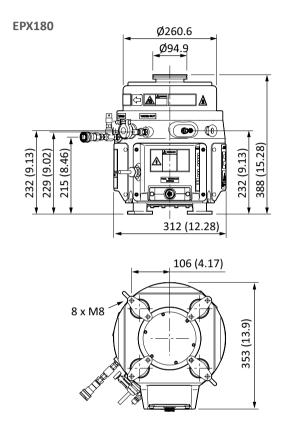


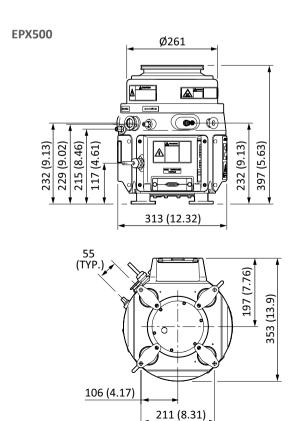
Technical data

		EPX180LE	EPX180NE	EPX500LE	EPX500NE
Peak pumping speed	m³h-1 (cfm) [ls-1]	175 (106) [50]		500 (295) [140]	
Ultimate vacuum	mbar (Torr)	<1 x 10 ⁻⁴ (<7 x 10 ⁻⁵)		<1 x 10 ⁻⁶ (<7 x 10 ⁻⁷)	
Maximum exhaust pressure	bar gauge (psig)	0.2 (2.9)			
Typical nitrogen consumption	slm	0	25	0	25
Cooling water consumption	l/h	120			
Supply voltage	V	200/208/400 3 phase (+/- 10%)			
Supply frequency	Hz	50/60			
Power at ultimate	kW	1.4	1.6	1.4	1.6
Maximum power	kW	3.0			
Weight	kg (lb)	45 (98)	47 (103)	46 (102)	48 (106)
Inlet/outlet connection		ISO63/NW25 ISO160/NW25			
Water connection		3/8" Quick			
Noise	dB(A)	<56			
Vibration at inlet flange	mms ⁻¹ (rms)	<1.3			

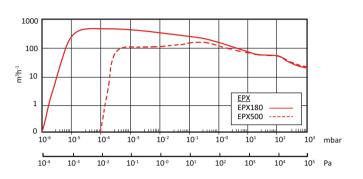
EPX high vacuum primary pump

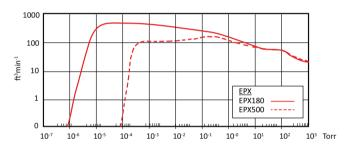
Dimensions





Performance





Ordering information

Product description	Order no.
EPX180LE 208V No TIM 3/8 water connectors	A41943012
EPX180LE 400V No TIM 3/8 water connectors	A41943014
EPX180LE 208V MCM TIM 3/8 water connectors	A41943712
EPX180LE 400V MCM TIM 3/8 water connectors	A41943714
EPX180NE 208V No TIM 3/8 water connectors	A41944012
EPX180NE 400V No TIM 3/8 water connectors	A41944014
EPX180NE 208V MCM TIM 3/8 water connectors	A41944712
EPX180NE 400V MCM TIM 3/8 water connectors	A41944714
EPX500LE 208V No TIM 3/8 water connectors	A41953012
EPX500LE 400V No TIM 3/8 water connectors	A41953014
EPX500LE 208V MCM TIM 3/8 water connectors	A41953712
EPX500LE 400V MCM TIM 3/8 water connectors	A41953714
EPX500NE 208V No TIM 3/8 water connectors	A41954012
EPX500NE 400V No TIM 3/8 water connectors	A41954014
EPX500NE 208V MCM TIM 3/8 water connectors	A41954712
EPX500NE 400V MCM TIM 3/8 water connectors	A41954714
Dry Pump Profibus Module	D39752000

Gamma UHV pumps and accessories

Capture pumping technologies create high vacuum (HV) and ultra-high vacuum (UHV) environments for a variety of applications, ranging from portable mass spectrometers to large scale particle accelerators. They can create the lowest possible vacuum at an economical cost.



Edwards offers a range of Ion Pumps, Titanium Sublimation Pumps, Non-Evaporable Getter Pumps and accessories exclusively through Gamma Vacuum.

Key features of capture pumps

Mechanical Vibration Eliminated - Capture pumps have no moving parts. Vibration from moving parts and electrical noise is eliminated

High Radiation Tolerance - Capture pumps are built with radiation tolerant materials in excess of 10⁸ Gray. Connectors and cables are also built with radiation tolerant materials for years of continuous operation.

High Temperature Tolerance - Without any special consideration, capture pumps can be baked to 250 °C. Removing the magnets allows for hotter bakes up to 450 °C. Long hot bakes are critical to every UHV system.

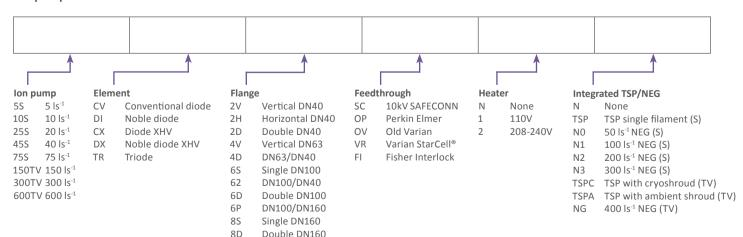
Regular Maintenance Eliminated - Capture pumps require virtually no maintenance and avoid costly vacuum events because they are sealed from atmosphere, saving time, money and resources.

Low initial and operational costs - Initial cost is typically less than comparable specifications of other types of vacuum pumps. They use minimal or no power for years of low cost operation.



Ordering information

Ion pumps and NEGs:



DN160/DN160

Gamma UHV pumps

Technical data

	Units	5S	105	25S	45S	75S	150TV	300TV	600TV
Pumping speed		4-5	8-10	15-20	30-40	40-75	120-150	240-300	480-600
Port option									
DN40 (2.75") ¹		2V	2H	2V, 2l	H or 2D	2V or 2D			
DN63 (4.5") ²					4V or 4D				
DN100 (6") ³						6S or 62	6S, 6D or 6P		
DN160 (8") ⁴								85, 80	or 8P
Element choice									
TiTan CV (Diode)		•	•	•	•	•	•	•	•
TiTan DI (Noble Diode)		•	•	•	•	•	•	•	•
TiTan CVX (Diode XHV)				•	•	•	•	•	•
TiTan DIX (Noble Diode XHV)				•	•	•	•	•	•
TiTan TR (Triode)				•	•	•	•	•	•
Feedthrough choice									
SC 10kV SAFECONN		•	•	•	•	•	•	•	•
OP Perkin Elmer				•	•	•	•	•	•
OV Old Varian			•	•	•	•	•	•	•
VR Varian StarCell ®				•	•	•	•	•	•
FI Fisher Interlock			•	•	•	•	•	•	•
Internal heater option		•	•	•	•	•	•	•	•
Internal TSP/NEG option ⁵				•	•	•	•	•	•
Weight	kg (lbs)	2.3 (5)	6 (13)	9 (20)	16 (34)	22 (48)	32 (70)	65 (143)	109 (243)
Shipping weight	kg (lbs)	2.8 (6)	8 (17)	11 (24)	18 (39)	25 (55)	54 (119)	84 (185)	127 (283)
Ultimate pressure	mbar		<1 x 10 ⁻¹¹						
Starting pressure	mbar	<1 x 10 ⁻³							
Lifetime (hrs at 1 x 10 ⁻⁶ mbar)	hours	50,000							
Operating bake temp	°C	200				250			
Maximum bake temp ⁶	°C		450						
Dimensions (L x W x D)	mm	106x85x81	200 x 153 x 79	202 x 125 x 130	209 x 251 x 130	277 x 242 x 130	338 x 247 x 231	345 x 450 x 231	525 x 450 x 305

^{1:} 2V = 2'' top port; 2H = 2'' side port; 2D = double ports (top and side)

^{6:} Magnets removed



10S



45S





300TV

150TV

^{2:} 4V = 4" top port; 4D = 4" top port and 2" side port 3: 6D = 4D and 4D side port 3: 4D = 4" top port and 4D side port 3: 4D = 4D top port and 4D side port; 4D = 4D top port and 4D side port 3: 4D = 4D top port and 4D side port 3: 4D = 4D top port and 4D side port 3: 4D = 4D top port and 4D side port 3: 4D = 4D top port and 4D side port 3: 4D = 4D top port and 4D side port 3: 4D = 4D top port and 4D side port 3: 4D = 4D top port and 4D side port 3: 4D = 4D top port and 4D side port 3: 4D = 4D top port and 4D side port 3: 4D = 4D top port 3: 4D = 4

^{4: 8}S = single 8" port; 8D = double 8" ports (top and bottom); 8P = double 8" ports (top and side)

^{5:} Extra side or bottom port required

Vacuum products

Titanium Sublimation Pumps (TSP)

Titanium Sublimation Pumps (TSPs) are often used in combination with ion pumps or independently to remove reactive gases from the vacuum environment. Combined with an ion pump, the TSP allows for low ultimate pressures in a shorter amount of time. All TSP components are bakeable to $400\,^{\circ}$ C.

TSPs operate by heating a titanium filament and subliming (converting from solid to gas phase) titanium molecules onto a surface. Sublimed titanium molecules are then available to chemically react with reactive gases, like oxygen and nitrogen, and disassociate and diffuse hydrogen. TSPs can operate from 10^{-5} to 10^{-12} mbar and have pumping speeds in excess of $10,000 \, \text{ls}^{-1}$ of hydrogen.



TSP filament cartridge

The filament cartridge is mounted on a 2-3/4" CFF (DN40). The feedthrough supports three titanium-molybdenum filaments and a return path for ground isolation. Each filament contains 1.5 grams of usable titanium and averages 20 hours of operation.

Liquid cryoshroud

The liquid cryoshroud consists of a double walled, type 304L stainless steel cylinder with two liquid nitrogen feedthroughs (.375 in. diameter) with flare type fittings. It provides 1578 cm² (245 in.²) of liquid nitrogen cooled surface area that provides pumping speeds up to 12,000 ls⁻¹ for hydrogen (see table). The shroud is mounted on an 8 in. CFF (DN160).

Ambient sputter shield

The ambient sputter shield economically maximizes surface area when cooling is not practical or possible. It provides 827cm² (128 in.²) of ambient temperature surface area that provides pumping speeds up to 2200 ls⁻¹ for hydrogen (see table). The shield is mounted on an 8 in. CFF (DN160) or a 6 in. CFF (DN100).

Technical data

			F	1,	С	0	H	₂ O
Typical TSP pumping speeds	Area	Temperature	Rate	Speed	Rate	Speed	Rate	Speed
	cm²/inch²	°C	Is-1 / cm ²	Is ⁻¹	Is-1 / cm ²	ls ⁻¹	Is-1 / cm ²	ls ⁻¹
	709/110	20	2.6	1843	8.2	5814	7.3	5176
Liquid cryoshroud (8")	1578/245*	-195	17	12053	11	7799	14.6	23039
Ambient sputter shield (8")	827/128	20	2.6	2150	8.2	6780	7.3	6037
Ambient sputter shield (6")	621/96	20	2.6	1614	8.2	5092	7.3	4533

^{*} applies to H₂O speed only

Ordering information

Product description	Order no.
TSP cartridge 3 filaments 2-3/4" CFF	G360043
TSP ambient sputter shield 6" CFF	G360190
TSP ambient sputter shield 8" CFF	G360044
TSP liquid cryoshroud 8" CFF	G360051

Product description	Order no.
1.5 metre cable with MS connectors	MSHC1MS
3 metre cable with MS connectors	MSHC3MS
6 metre cable with MS connectors	MSHC6MS
10 metre cable with MS connectors	MSHC10MS

Non-evaporable Getter Pumps (NEG)

NEG's are reactive metals that have been pressed onto solid substrates or sintered into discs. The amount of material used controls the speed and capacity of the NEG pump, but typically ranges from 50 to 3,500 ls⁻¹ of hydrogen. As NEG's become saturated with gases, they can be reactivated without venting to atmosphere. Their prime advantage is their ability to pump for extended periods without the need for power.

NEG's are ideal for pump down, stay down applications and can be used to boost the performance of an ion pump or as a standalone pump. They are ideal for UHV applications due to their compact size and high H₂ pumping speed. They are not suitable for applications that cycle up to atmospheric pressure regularly as this will saturate the surface and they can only be reactivated a finite number of times.



Technical data

	Units	N50	N100	N200	N300	N400		
Flange		DN40 (2.75") CFF						
Total mass	kg (lbs)	0.48 (1.05)	0.54 (1.19)	0.75 (1.65)	0.8 (1.79)	0.85 (1.88)		
Alloy composition		Zr (70%),V (24.6%), Fe (5.4%)						
Getter mass	g	31.5	58	108	144	180		
Getter surface	cm ²	187	348	642	856	1070		
H ₂ pumping speed	Is-1	55	106	208	312	412		
CO pumping speed	Is-1	27	51	94	125	156		
H ₂ sorption capacity	Torr I	630	1170	2160	2880	3600		
CO (25 °C) sorption capacity	Torr I	0.1	0.2	0.4	0.6	0.8		
CO total sorption capacity	Torr I	284	526	972	1296	1620		
Insertion length	mm	46	61	89	110	130		
Diameter	mm	nm 34						

Ordering information

Product description	Order no.
50 ls ⁻¹ NEG cartridge pump 2-3/4" CFF	GN50
100 ls ⁻¹ NEG cartridge pump 2-3/4" CFF	GN100
200 Is-1 NEG cartridge pump 2-3/4" CFF	GN200
300 ls ⁻¹ NEG cartridge pump 2-3/4" CFF	GN300

Product description	Order no.
400 ls ⁻¹ NEG cartridge pump 2-3/4" CFF	GN400
1 metre cable with MS connectors	MSS1N100
3 metre cable with MS connectors	MSS3N100
6 metre cable with MS connectors	MSS6N100

Vacuum products

Digitel™ Gamma pump controllers

The DIGITEL™ family of ion pump controllers offers the right balance of performance, power and protection.

Digitel™ SPCe small pump controller

The SPCe is a versatile way to fully operate a single ion pump. An LCD pressure/current/voltage display along with standard serial communications makes the SPCe able to accommodate the needs of basic and advanced users.



Digitel™ QPCe quad pump controller

The new QPC controller offers adjustable output voltage, nano ampere resolution plus up to four independent power supplies, allowing for high current control of up to four ion pumps independently. It has an easy-to-read colour touchscreen LCD display that simultaneously displays pressure, current, and voltage and includes serial and Ethernet communications as standard.



Digitel™ TSP/NEG controller

The TSP/NEG controller has an easy-to-read touchscreen LCD display that displays all manual or programmed firing parameters. Manual operation is as simple as pressing one button. Programming is just as easy by viewing all programming options on one screen. The TSP/NEG controller can operate up to 8 TSP filaments or 2 NEG pumps.

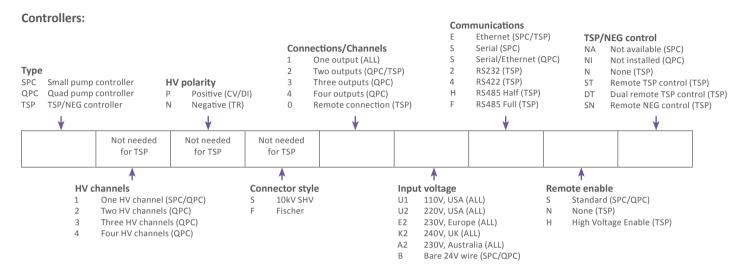


Technical data

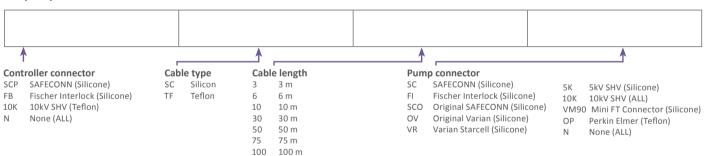
	Units	SPC e	QPC e	TSP/NEG
Input power				
Voltage		90-240 V a.c. or 24 V d.c.	90-240 V a.c.	90-130 or 200-240 V
Frequency	Hz		48-62	
Output power				
Independent outputs		1	1 to 4	1
Open circuit voltage		3000-7000 V d.c.	(+/- configurable)	+17 V a.c.
Current (maximum)	mA	50	125	55
Watts (maximum)	W	50	125	800
Resolution		1 nA	1 nA	0.1 A
High voltage connections		1 10 kV SHV or Fischer	1-4 10 kV SHV or Fischer	1-2 MS style, configurable
Display type		LCD	Wide VGA colour touchscreen LCD	1/4 VGA touchscreen LCD
Readouts		Pressure, current, voltage	and programmable options	Current, on-time and programmable options
Analog outputs				
Voltage			Linear, configurable	
Current/pressure			Linear or logarithmic, configurable	
Setpoints		One relay, one TTL	Four relay, four TTL	
Communications		Local/	Remote/Full Ethernet Serial: 232, 43	22, 485
Weight	kg (lbs)	1.5 (3.3)	9.5 (21)	16.8 (37)
Size		2U high, 1/4 rack wide 313 mm (12.3") deep	0 , ,	/2 rack wide 17.2") deep
		SAFECONN	SAFECONN	Manual, programmed or remote control
A 1 1991 1 1 C 1		AUTOSTART/AUTORUN	AUTOSTART/AUTORUN	TSP enable
Additional features		High voltage enable	High voltage enable	
		Fowler-Nordheim calibration		
		High-pot capability		
		0 1 1 /		

Gamma UHV pumps

Ordering information



Ion pump cables:



Steps to choosing the right vacuum gauge 1



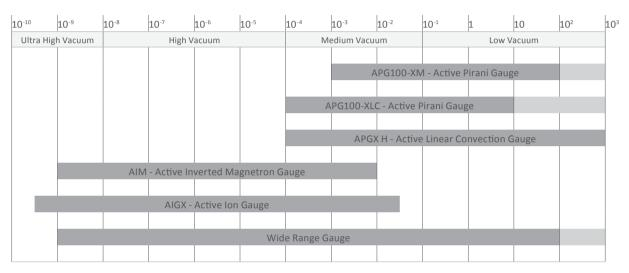








Determine the range of pressures using the chart below to guide you.



The dark grey shading indicates the primary accuracy range for the specified gauge.

Check the product summary

APG100 Active Pirani Gauge

10-10	10 ⁻⁹	10-8	10-7	10-6	10-5	10-4	10 ⁻³	10 ⁻²	10-1	1	10	10²	10³
Ultra Hig	h Vacuum		High V	acuum		Me	edium Vacu	um		Low V	acuum		



APG100 series Active Pirani vacuum gauges are available in 2 models. The APG100-XM is the standard model and measures to 10⁻³ mbar, the APG100-XLC is a corrosion resistant version with measurement to 10⁻⁴ mbar. Both gauges feature compact size for easy installation, a linear output and a replaceable sensor tube. These gauges are compatible with all Edwards TIC instrument controllers and other Active gauge controllers and displays.

Technical data					
Pressure range	APG100-XM = 10^3 to 10^{-3} mbar APG100-XLC = 10^3 to 10^{-4} mbar				
Accuracy	APG100-XM = <100 mbar APG100-XLC = <10 mbar				
Max overpressure	10 bar absolute (145 psi)				
Temperature range	15 to 160 °C				
Operating Storage	+5 to +60 °C -30 to +70 °C				

Active Pirani gauges	Order no.
APG100-XM Atmosphere to 10 ⁻³ mbar NW16 flange	D02601000
APG100-XM Atmosphere to 10 ⁻³ mbar NW25 flange	D02602000
APG100-XLC Atmosphere to 10 ⁻⁴ mbar corrosion resistant NW16 flange	D02603000
APG100-XLC Atmosphere to 10 ⁻⁴ mbar corrosion resistant NW25 flange	D02604000

The light grey 'operating range' indicates the pressure range where the gauge can be used but will not provide accurate readings.

APGX H - Active Linear Convection Gauges





The Active Linear Convection Vacuum Gauge has a wide measuring range from 1333 to 3×10^{-4} mbar (1000 to 2.3×10^{-4} Torr). The use of convection technology ensures accuracy and sensitivity are maintained to the top of the pressure range compared to conventional Pirani gauges, which lose accuracy above 100 mbar. The gauge is compact and may be mounted in any orientation, simplifying installation where space is limited.

Technical data					
Pressure range	1333 to 3 x 10 ⁻⁴ mbar				
Accuracy	Typically +/- 15%				
Max overpressure	10 bar absolute (145 psi)				
Temperature range					
Operating	+5 to +60 °C				
Storage	-30 to +70 °C				

APGX H - Active Linear Convection Gauges	Order no.
APGX-H NW16 Aluminium	D02391000
APGX-H NW16 Stainless Steel	D02395000
APGX-H NW25 Stainless Steel	D02392000
APGX-H 1/8" NPT Stainless Steel	D02396000

Active Inverted Magnetron Gauge





Edwards Active Inverted Magnetron (AIM) Gauges provide accurate measurement over the vacuum range of 1×10^{-2} to 1×10^{-9} mbar. These gauges have proved to be rugged and reliable in a wide range of applications, ranging from scientific instruments to industrial processes.

The AIM-X Gauge is an inverted magnetron gauge head and gauge controller combined into a single compact unit, and features a linear output for easy integration with a computer or PLC.

The XL variants have a very low external magnetic field, these are ideally suitable for use with sensitive analytical instruments or in applications where the gauge needs to be mounted in close proximity to a turbomolecular pump.

Technical data		
Pressure range	10 ⁻² to 10 ⁻⁹ mbar	
Accuracy	Typically +/- 30%	
Max overpressure	10 bar absolute (145 psi)	
Temperature range		
Operating	+5 to +60 °C	
Storage	0 to +70 °C	

Active Inverted Magnetron gauges	Order no.
AIM-X-NW25	D14642000
AIM-XL-NW25	D14645000
AIM-X-DN40CF	D14662000
AIM-XL-DN40CF	D14665000

Vacuum measurement

AIGX - Active Ion Gauge





The Active Ion Gauge (AIGX) is a compact active ion gauge with dual yttria coated iridium filaments, a wide measuring range from 5×10^{-2} to 5×10^{-10} Torr (6.6×10^{-2} to 6.6×10^{-10} mbar) and a 1 Volt/decade linear output. The AIGX incorporates all benefits of the industry standard active gauging concept, with integral electronics and replaceable tube. The gauge has a degas facility and includes features to protect and extend the life of the filaments. The AIGX benefits from extremely low emissions of charged particles, which makes it an excellent choice for processes where background noise is undesirable.

Technical data		
Pressure range	6.6 x 10 ⁻² to 6.6 x 10 ⁻¹⁰ mbar	
Accuracy	Typically +/- 15%	
Max overpressure	10 bar absolute (145 psi)	
Temperature range		
Operating	0 to +40 °C	
Storage	-30 to +70 °C	

AIGX - Active Ion Gauge	Order no.
AIGX-S NW25	D04850000
AIGX-S DN16CF	D04851000
AIGX-S DN40CF	D04852000

Wide Range Gauge





The Wide Range Gauge (WRG) family offers the capability of single port pressure measurement in the range atmosphere to 10.9 mbar, with a linear output. It's a compact solution, halving the space and connectivity hardware requirement, which can be all important in many applications. The WRG has many novel features, including a patented striker, push-button calibration and set point controls and comprehensive diagnostics. The WRG is a cost-effective vacuum management solution when used either with a Edwards controller or directly integrated into the vacuum system controls.

Technical data		
Pressure range	10³ to 10⁻⁵ mbar	
Accuracy	Typically +/- 15% at <100 mbar +/- 30% at <10 ⁻³ mbar	
Max overpressure	10 bar absolute (145 psi)	
Temperature range Operating Storage	+5 to +60 °C 0 to +70 °C	

Wide range gauges	Order no.
WRG NW25 Stainless Steel	D14701000
WRG DN40CF Stainless Steel	D14703000
WRG-SL NW25	D14711000

Choose the cable length required

Cables include FCC68/RJ45 compatible connections at both ends.

Connection cable options	Order no.
0.5 m	D40001005
1 m	D40001010
3 m	D40001030
5 m	D40001050
10 m	D40001100



Choose display option



Active Digital Controller

The Active Digital Controller (ADC) is a compact single gauge controller and display. It features a bright LED display and simple push button controls. The ADC automatically recognises compatible Edwards gauges, loads the appropriate look-up table and displays the pressure in commonly used vacuum units.

- Plug and measure operation
- Bright LED display for clear visibility
- Choice of display units mbar, Torr, Pascal



Enhanced Active Digital Controller

The Enhanced Active Digital Controller (ADC) is a compact dual gauge controller and display. It features a bright LED display and simple push button controls for two compatible Edwards gauges. The Enhanced ADC automatically loads the appropriate look-up table and displays the pressure in commonly used vacuum units.

- Controls two active gauges of the same type
- 2 set-point relays
- Simple push button control
- RS232 interface and analog output



TIC Controller

The TIC instrument controller offers comprehensive control and display of up to 6 compatible Edwards gauges. Intuitive user interface, 6 set points and full Windows Software for control and data logging functionality.

- Universal controller for up to 6 active gauges
- Compact design
- Clear, easy-to-use graphical user interface
- Serial communication Windows™
 PC program including data logger,
 plus analogue outputs
- RS232 interface and analog output

Controller	Order number	Max no. of gauges	No. of setpoints	Windows software	Data logging
TIC controller	D39701000	6	6	Yes	Yes
Active Digital Controller (ADC)	D39590000	1	0	No	No
Enhanced Digital Controller (eADC)	D39591500	2	2	No	No

Vacuum components and hardware

Vacuum components and flange fittings

When you buy vacuum pump components from Edwards, you can expect the quality and service that only a leading international supplier can provide. We understand that flanges and fittings are critical to the performance of your vacuum system, and supply only high quality products which meet the highest specification.

Convenience of supply:

Single source supplier, able to provide the complete system solution either online or via local supply centres.

High quality and reliability:

Precision material control ensures a dependable vacuum performance on sensitive or demanding applications.

Comprehensive choice:

Complete range for all common flange sizes in aluminium and stainless steel.



NW flange assembly

NW fittings, otherwise known as ISO-KF, are the industry standard for many applications in the low to high vacuum range. They are ideal for achieving dependable cost effective performance down to 10^{-7} mbar across a range of applications from light to harsh duty. A simple fastening method means that systems can be easily assembled and a leak tight vacuum seal is quickly achieved.

- Manufactured to ISO 2861 and DIN 28403 standards
- Nominal diameters 10 mm to 50 mm
- Use with either elastomer or formed aluminium seals
- Choice of clamp type depending on application, access, convenience and cost
- For use in high-vacuum applications: pressures >10-8 mbar

This brochure details our most popular flange components and valves. Please refer to our full Product Catalogue or visit www.edwardsvacuum.com for a complete list if there are any components which are not listed here.

Vacuum components and flange fittings

Technical data

Operating pressure range (absolute)	Minimum	Maximum	
Products are designed for vacuum applications however some will withstand a small over-pressure, this is indicated in the table below where appropriate			
"C" clamp and centring ring	10 ⁻⁷ mbar	1 bar	
Stainless steel clamping ring and Co-seal	10 ⁻⁷ mbar	10 bar	
Stainless steel clamp and metal seal	10 ⁻⁸ mbar	3 bar	
Stainless steel clamp and Co-seal (all sizes)	10 ⁻⁷ mbar	10 bar	
Polymer and aluminium clamps and Co-seal NW10 to NW25 NW40 to NW50	10 ⁻⁷ mbar 10 ⁻⁷ mbar	10 bar 10 bar	
NW trapped O ring	10 ⁻⁷ mbar	10 bar	
ISO trapped O ring	10 ⁻⁷ mbar	1 bar	
O ring and centring ring (vacuum use only)	10 ⁻⁷ mbar	1 bar	
Bellows	10 ⁻⁷ mbar	1 bar	
Flexible pipelines*	10 ⁻⁷ mbar	1.5 bar	
Braided flexible pipelines*	10 ⁻⁷ mbar	10 bar	
* Depends on size			

Stainless steel equivalents				
AISI number	DIN standard	Composition		
304L	1.4306	X2 CrNi 19 10		
316L	1.4404	X2 CrNiMo 17 13 2		

Operating temperature	
Polymer Co-seal	-10 to 80 °C
Aluminium Co-seal and nitrile seal	-10 to 100 °C
Aluminium Co-seal and fluoroelastomer seal	-10 to 150 °C
Polymer centring ring and nitrile O ring	-10 to 100 °C
Polymer centring ring and fluoroelastomer seal	-10 to 125 °C
Nitrile O ring	-10 to 100 °C
Fluoroelastomer O ring	-10 to 150 °C
Polymer clamp Constant vacuum use Intermittent vacuum use	-10 to 100 °C -10 to 125 °C
Stainless steel clamping ring	-10 to 125 °C
Aluminium swing/hinge clamp	-10 to 200 °C
Stainless steel clamp	-10 to 200 °C

The maximum temperature for continuous operation with fluoroelastomer is 150 °C. It may be intermittently baked at 200 °C.

Chemical resistance

Material	Generally resistant to:	Generally attacked by:		
Nitrile Butadiene Acrylonitrile copolymer	Many hydrocarbons fats, oils greases, hydraulic fluids	Ozone, ketones, esters, aldehydes, chlorinated and nitro hydrocarbons		
Neoprene Chloroprene polymer	Moderate chemicals and acids, ozone, oily fats, greases, many oils and solvents	s, Strong oxidizing acids and esters, ketones, chlorinated aromatic and nitro hydrocarbon		
Fluoroelastomer Fluorocarbon polymer	All aliphatic, aromatic and halogenated hydrocarbons, acids, animal and vegetable fats containing compounds			
Aluminium	Organic acids, fatty acids, freons, nitric acid	Strong acids, alkalis chlorinated solvents, mercury		
Stainless Steel	Organic acids, alkalis, nitric acid. Sulphuric acid (10%) hyd			
Polymer Liquid crystal polymer	Organic acids, glycols, chlorinated solvents, ketones, mineral and oxidising acids, caustic solutions freons	Sodium hydroxide, sulphuric acid (70%)		

This information is provided as a general guide only. Further guidance should be sought with respect to specific chemicals and their applications.

Our components and flange fittings are designed to be leak-tight across the range of vacuum applications, and not intended to provide full structural support. When designing any vacuum system, it is essential that consideration is given to the static and dynamic loads imposed on each connection. If necessary, additional mechanical support should be provided and built into the design. Regular inspection including leak-checking and, where appropriate, periodic replacement of components should be considered to ensure system efficiencies and safety is maintained.

Vacuum components and hardware

Clamps, tubes, valves and hose adaptors

Clamps shown include our standard stainless steel clamping ring and our premium products - swing clamps and hinge clamps - both of which are available in polymer and aluminium and are easier to use than the clamping ring.

The speedivalve is our best-selling manually operated valve and is simple to use. It incorporates indication of status and is available with either nitrile or fluoroelastomer diaphragm.

PVC Hose Clamp					
Tube to fit Clip ID Order Number					
NW10/16	25 mm	C10512408			
NW20/25	36 mm	C10514408			
NW32/40	50 mm	C10516408			

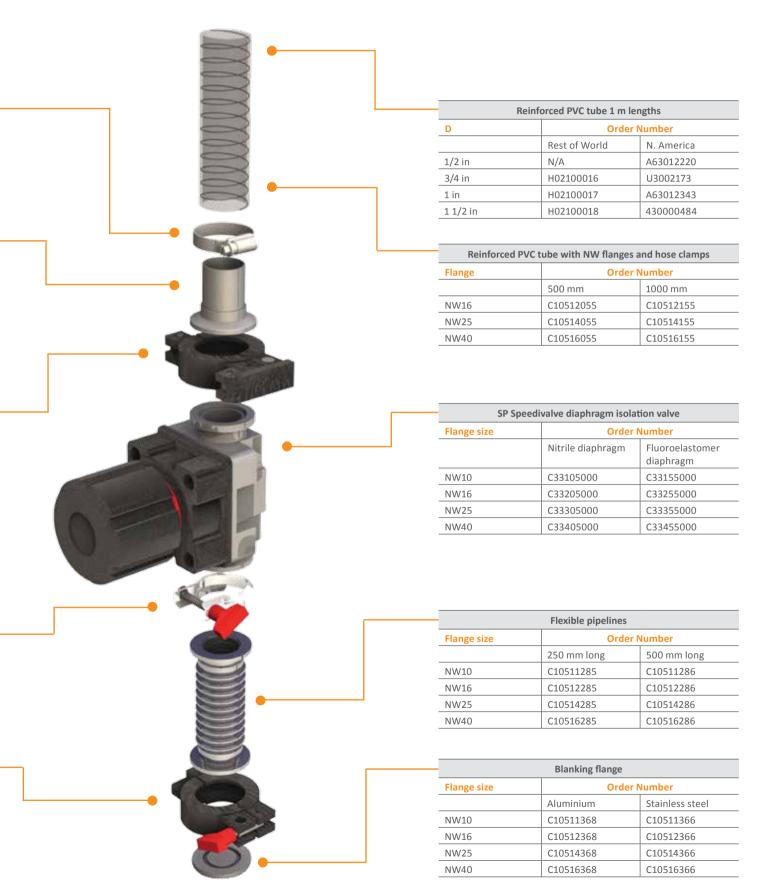
PVC Hose Adaptor					
Flange size Hose ID in (mm) Order Number					
NW10	1/2 in (12.7)	C10504081			
NW16	1/2 in (12.7)	C10504104			
NW16	3/4 in (19.1)	C10504105			
NW25	1 in (25.4)	C10504225			
NW40	1 1/2 in (38.1)	C10504326			

Hinged Clamp					
Flange size	Order Number				
	Aluminium Polymer				
NW10/16	C10512402	C10512303			
NW20/25	C10514402	C10514303			
NW32/40	C10516402	C10516303			

Stainless Steel Clamping Ring				
Flange size Order Number				
NW10/16	C10512401			
NW20/25	C10514401			
NW32/40	C10516401			

Swing Clamp					
Flange size Order Number					
	Aluminium Polymer				
NW10/16	C10512403	C10512304			
NW20/25	C10514403	C10514304			
NW43/40	C10516403	C10516404			

Common components



Vacuum components and hardware

O rings, elbows, cross pieces, T pieces and reducers

This page shows some of our other common hardware components and, in particular, our range of NW O ring based seals. These include our standard O ring with centering ring available in either nitrile or fluoroelastomer and with polymer, aluminium and stainless steel carriers.

Material selection depends on application and outgassing, operating temperature and leak tightness requirements. Co-Seals keep the carrier out of the vacuum and thus have the added benefit of eliminating crevices and trapped volumes that can lead to instability and gas bursts. The centering rings are only designed for vacuum applications. Where some positive pressure may be seen (such as exhaust lines), Co-Seals and trapped O rings should be used. They have carriers which support the O ring on both sides, making them ideal for both vacuum and positive pressure use.

Centering Ring (Nitrile O ring)							
Flange size		Order Number					
	Polymer Aluminium Stainless starrier carrier carrier						
NW10	C10511393	C10511398	C10511396				
NW16	C10512393	C10512398	C10512396				
NW25	C10514393	C10514398	C10514396				
NW40	C10516393	C10516398	C10516396				

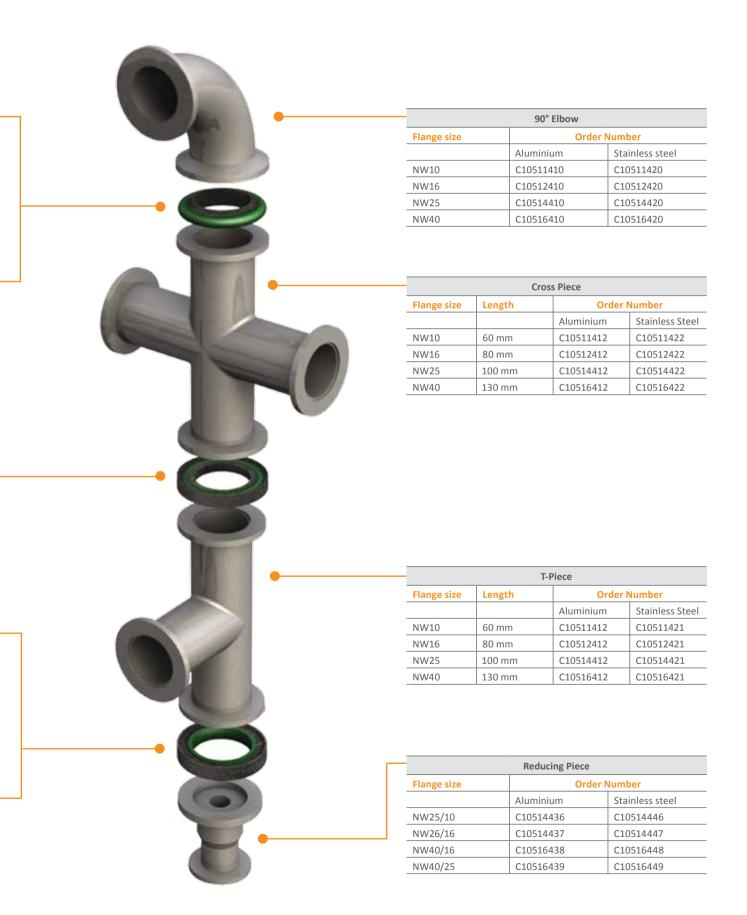
С	Centering Ring (Fluoroelastomer O ring)							
Flange size		Order Number						
	Polymer Aluminium Stainless ster carrier carrier carrier							
NW10	C10511394	C10511395						
NW16	C10512394 C10512397 C10512395							
NW25	C10514394	C10514397	C10514395					
NW40	C10516394	C10516397	C10516395					

Trapped O ring (Fluoroelastomer)				
Flange size	Order Number			
NW10/16	C10512490			
NW20/25	C10514490			
NW32/40	C10516490			

Co-Seal (Nitrile O ring)						
Flange size Order Number						
Polymer carrier Aluminium carrie						
NW10/16	B27158426	B27158480				
NW20/25	B27158447	B27158490				
NW32/40	B27158454	B27158500				

Co-Seal (Fluoroelastomer O ring)							
Flange size Order Number							
	Polymer carrier Aluminium car						
NW10/16	B27158427	B27158481					
NW20/25	B27158448	B27858491					
NW32/40	B27158453	B27858501					

Common components



Service solutions

Support you can trust

At Edwards we pride ourselves on developing service solutions that deliver optimum performance and up-time to our customers. Convenience, quality and value are at the heart of everything we do. Whether you are looking for immediate help and advice or require a long-term total service partner, we make the performance of your business our priority.







Well-maintained systems last longer

Maximise the lifetime of your product by servicing your own products regularly using original parts and tooling. Edwards can support you with spares, maintenance kits, tools and training. Combining the reliability of original spare parts with quality tools means you are well on the way to achieving years of trouble-free operation.

Comprehensive repair solutions

When products require more than just routine maintenance, Edwards offer a complete suite of Repair, Overhaul and 'ReManufacturing' solutions. All are covered by the assurance of the manufacturer's guarantee. We offer a fixed price servicing for swift response and simple budgeting, or a more flexible pricing, structured to reflect the specific needs of the repair. All 'ReManufacturing' services are completed to the highest standards using the proven assembly and test procedures developed in our factories.

If turnaround is critical a service exchange product can usually be dispatched to you from local stock within hours.

Effective managed maintenance

For any business the ability to plan ahead is key. Managed Maintenance is about easy access to the right services at the right time. Regular scheduled maintenance is crucial to identifying potential problems before they occur. Avoiding unplanned downtime is essential to achieving outstanding operational performance and lowering the total cost of ownership (TCO). Our qualified service engineers can help you monitor and maintain your vacuum system to avoid one-off costly repairs while managing service on a fixed budget as part of a Managed Maintenance agreement.

Economy without compromise

'Edwards CERTIFIED' are genuine Edwards products 'ReManufacturered' to provide a cost-effective route to expand, upgrade or replace your installations without compromising quality, reliability or performance. Like our service exchange product, 'Certified' products are tested as new and are supported by a 12 month warranty, and come with original accessories and manuals required to aid installation.

Prolonged peace of mind

Extending the new equipment warranty gives you a simple opportunity to add peace of mind to your purchase of new equipment, should a fault occur as a result of a manufacturing defect, equipment is expressly repaired or replaced. Cover is available on many of our products allowing the original factory warranty to be extended from 12 months to 2 years and beyond.

Your global partner

We understand the importance of local support. Edwards has a number of major service facilities located throughout the world, each location is supported by an extensive team of engineers and technicians to provide local, rapid response and great value service. All our service operations are conducted at the highest international standards in accordance with ISO9001 (Quality), ISO14001 (Environmental), and OHSAS18001 (Workplace safety).



Reference guides

Pressure Conversion Table

		mbar	bar	Torr	Pa	atm	in Hg	mm Hg	in H ₂ O	psi
1 mbar	=	1	1 x 10 ⁻³	0.75	1 x 10 ²	9.87 x 10 ⁻⁴	2.95 x 10 ⁻²	0.75	0.40	1.45 x 10 ⁻²
1 bar	=	1 x 10 ³	1	7.5 x 10 ²	1 x 10 ³	0.987	29.53	7.5 x 10 ²	4.02 x 10 ²	14.5
1 Torr	=	1.33	1.33 x 10 ³	1	1.33 x 10 ²	1.32 x 10 ⁻³	1.36 x 10 ⁻²	1	0.54	1.93 x 10 ⁻²
1 Pa	=	0.01	1 x 10 ⁻⁵	7.5 x 10 ⁻³	1.01 x 10 ⁵	1	2.95 x 10 ⁻⁴	7.6 x 10 ⁻³	4.02 x 10 ⁻³	1.45 x 10 ⁻⁴
1 atm	=	1.01 x 10 ³	1.013	7.6 x 10 ²	1.013 x 10 ⁵	1	29.92	7.6 x 10 ²	4.07 x 10 ²	14.7
1 in Hg	=	33.86	3.39 x 10 ⁻²	25.4	3.39 x 10 ³	3.34 x 10 ⁻²	1	25.4	13.6	0.4912
1 mm Hg	=	1.33	1.33 x 10 ⁻³	1	1.33 x 10 ³	1.32 x 10 ⁻³	3.94 x 10 ⁻²	1	0.535	0.93 x 10 ⁻²
1 in H ₂ O	=	2.49	2.49 x 10 ⁻³	1.868	2.49 x 10 ²	2.46 x 10 ⁻³	7.36 x 10 ⁻²	1.87	1	3.61 x 10 ⁻²
1 mm H ₂ O	=	9.81 x 10 ⁻²	9.81 x 10 ⁻⁵	7.35 x 10 ⁻²	9.81	9.68 x 10 ⁻⁵	2.90 x 10 ⁻³	7.35 x 10 ⁻²	3.39 x 10 ⁻²	1

Leak Rate Conversion Table

		mbar l s ⁻¹	Torr I s ⁻¹	atm cm³ s-1	atm ft³ min-1	kg h ⁻¹ air (20°C)
1 mbar l s ⁻¹	=	1	0.75	0.987	2.097 x 10 ⁻³	4.3 x 10 ⁻³
1 Torr l s ⁻¹	=	1.333	1	1.316	2.795 x 10 ⁻³	5.7 x 10 ⁻³
1 atm cm ³ s ⁻¹	=	1.013	0.76	1	2.12 x 10 ⁻³	4.3 x 10 ⁻³
1 atm ft ³ min ⁻¹	=	4.78 x 10 ²	3.58 x 10 ²	4.72 x 10 ²	1	-
1 kg h ⁻¹ air (20°C)		230	175	230	-	1

Pumping Speed Units

		l s ⁻¹	l min ⁻¹	ft³ min⁻¹	m³ h-1
1 s ⁻¹	=	1	60	2.12	3.60
1 l min ⁻¹	=	0.0167	1	0.0353	0.06
1 ft³ min⁻¹	=	0.472	28.32	1	1.70
1 l m³ h-1	=	0.278	16.67	0.5890	1

Common Value Formulae

Conductance:

Description	Formula	Units	
Conductance	$C = \frac{Q}{(P_1 - P_2)}$	C conductance Q throughput P_1P_2 upstream and downstream pressures	$\stackrel{Q}{\Longrightarrow} \stackrel{P_1 \subset P_2}{\longrightarrow}$

Conductance - Series:

Description	Formula	Units	
Series Conductances	$\frac{1}{C_{Total}} = \sum_{I}^{n} \frac{1}{C_{n}}$	$C_{\it Total}$ Total conductance of $\it n$ series elements	

Conductance - Parallel:

Description	Formula	Units	
Parallel Conductances	$C_{Total} = \sum_{I}^{n} C_{n}$	C_{Total} Total conductance of n parallel elements	C ₁

Gas Load:

Description	Formula	Units	
	n	$Q_{\scriptscriptstyle Total}$	total outgassing rate (mbar.litre.sec)
Outgassing rate	$Q_{Total} = \sum_{l} q_{n} A_{n}$	q_{n}	outgassing rate for material (mbar.litre.sec ⁻¹ .cm ⁻²)
	,	A_n	area of material (cm²)


Description	Formula	Units		
		$P_{Ulimate}$	ultimate pressure (mbar)	
Ultimate pressure	$P_{Ultimate} = \frac{Q_{Total}}{S_{-r}}$	$Q_{\scriptscriptstyle Total}$	total gass load on system (mbar.litre.sec ⁻¹)	
	S Effective	$S_{\it Effective}$	effective pumping speed (litre.sec ⁻¹)	


Pumping Speed:


Description	Formula	Units	
	0	S	pumping speed (litre.sec ⁻¹)
Pumping speed	$S = \frac{Q}{R}$	Q	throughput (mbar.litre.sec ⁻¹)
-1	P	P	pressure (mbar)


Description	Formula	Units	
Pump		T	Time (seconds)
down time:	$V = V \cdot (P_1)$	V	Volume (litres)
(constant pumping	$T = 2.3 \frac{V}{S} Log_{10} \left(\frac{P_1}{P_2}\right)$	S	speed (litres.sec ⁻¹)
speed)	, ,	$P_1 P_2$	pressure (similar units)

Description	Formula	Units		
Effective pumping speed: (pump with a pipe in series)	$\frac{I}{S_{Effective}} = \frac{I}{S_{Pump}} + \frac{I}{C_{Pipe}}$	$S_{\textit{Effective}}$ effective pumping speed (mbar.litre.sec 1) $S_{\textit{Pump}}$ pump speed (litre.sec 1) $C_{\textit{Pipe}}$ Pipe $C_{\textit{Pipe}}$ conductance of pipe (litre.sec 1)		









EDWARDS GLOBAL CONTACTS



EUROPE

UK Crawley +44 1293 528844

UK (local rate) 08459 212223

Belgium Brussels +32 2 300 0730

France Paris +33 1 4121 1256

Germany Munich 0800 000 1456

Italy Milan +39 02 48 4471

USA

Niagara (toll free) +1 800 848 9800

BRAZIL

Sao Paulo +55 11 3952 5000

ISRAEL

Qiryat-Gat +972 8 681 0633

ASIA PACIFIC

China (toll free) +86 400 111 9618

India Pune +91 20 4075 2222

Japan Yachiyo +81 47 458 8831

Korea Bundang +82 31 716 7070

Singapore +65 6546 8408

Taiwan R.O.C. Jhunan Town +886 3758 1000

Publication Number: C20010895, Issue B
© Edwards Limited 2016. All rights reserved.
Edwards Ltd, registered in England and Wales No. 6124750 Registered office: Manor Royal, Crawley, West Sussex RH10 9LW, UK

Whilst we make every effort to ensure that we accurately describe our products and services, we give no warranty as to the accuracy or completeness of any information provided in this brochure.